2021 STATE TRAPSHOON

NEVADA STATE TRAPSHOOTING ASSOCIATION

\$19,000 +

OCTOBER 20-25, 2020 CLARK COUNTY SHOOTING COMPLEX, LAS VEGAS, NV SIGN UP AT PRESQUAD.COM 7/1/2020

NVTRAP.COM 6 Days 13 Events

PRESIDENT'S MESSAGE

ON BEHALF of the NSTA and the entire State of Nevada, I would like to welcome you to the Nevada State Trapshooting Championships! These Championships are a wonderful way to kick off the 2021 ATA shooting season.

What a challenging year it has been! The COVID-19 pandemic turned all of our lives upside down and resulted in a dramatic reduction of trapshooting activities across our country. The entire NSTA hopes that you and your family are well and carefully re-engaging with the rest of society.

This year's State Championships are hosted again by the Clark County Shooting Complex, arguably one of the finest shooting facilities in the country. If you haven't experienced shooting at this facility, I strongly urge you to join us this year. The weather in Las Vegas is always warm and pleasant in October. If you are heading to the Fall Grand in Tucson, the Nevada State Trapshooting Championships is a great way to get back into top form and pick up some nice awards!

No matter what Class or Category shooter you are, we continue to work hard to provide an enjoyable and memorable week of shooting in Nevada. We are also focused on providing a wonderful experience for Juniors from all over the country. As the size of these Championships continues to grow, All-American points shooters and trophy shooters are discovering the wonderful opportunity to start the 2021 ATA shooting season strong.

I would like to thank our sponsors and vendors for their continuing participation and encourage our shooters to support them as much as you can.

Since this is my second Championships as President, I look forward to seeing many of you again and welcome shooters joining us for the first time on the field. Enjoy and Shoot well!

Best Regards, Gregory A. Pink

NEVADA STATE OFFICERS 2020-2021

| Gregory Pink | President/Treasurer – Henderson |
|-----------------|-----------------------------------|
| Tony Del Fante | Vice President – Las Vegas |
| LuAnn Bunn | Secretary – Las Vegas |
| Mike Kuepper | Director – Las Vegas |
| Linda Hand | Director – Henderson |
| Jerry Harms | Director – Las Vegas |
| Dean Shepardson | Past President – Las Vegas |
| Joe Hanley | Nevada State Delegate – Las Vegas |

NEVADA STATE TRAPSHOOTING ASSOCIATION

P.O. Box 97878 Las Vegas, NV 89193

Pre-squading starts July 1, 2020 at: www.presquad.com / Program at nvtrap.com

Cross registration to the P.I.T.A. will be available and encouraged

FROM THE DESK OF THE SECRETARY



The Nevada State Trapshooting Association would like to extend our Junior incentive program to the non-resident Juniors and Sub-Juniors as well as our continued support for Nevada Juniors and Sub-Juniors.

Saturday CHAMPIONSHIP SINGLES

200 Targets Reimbursement of Entry Fees (\$76.00/per 200 or \$38.00/per 100) Once event is complete.

Sunday CHAMPIONSHIP DOUBLES 100 Targets 4 boxes of shells

Sunday CHAMPIONSHIP HANDICAP 100 Targets 4 boxes of shells

All you need to do is register and shoot to be eligible. There are no limitations to playing any options or purses. Trophies are not affected by the reimbursements. The funds and shells required to provide the above, have been donated to the NSTA by private donors and Fiocchi. Hope to see you all in October.

Hope to see you all in Octobe

QuAnn Bunn

Secretary Treasurer Nevada State Trapshooting Association

Copyright © 2020-21 CHAMPIONSHIP PROGRAMS. All rights reserved. No part of this publication may be used or reproduced or transmitted, in any form by any means, electronic, digital, or mechanical, including; printing, photocopying and recording, or by any information storage and retrieval system, including the Internet, without the expressed permission of the publisher. For advertising information, inquire at: 574-210-5465 / on_target100@comcast.net

11357 N. Decatur Blvd, Las Vegas, NV 89131, (702) 455-2007

FROM DOWNTOWN LAS VEGAS

The Clark County Shooting Range is located approximately 15 miles NW of downtown Las Vegas. From the downtown area, take I-15 north eight miles to the County 215 Beltway. Go west on the Beltway eight miles until you come to Decatur Blvd. Turn north on Decatur and follow to the end (about four miles). It will bring you right to the facility.

FROM AIRPORT (Mccarran International)

Leaving airport or Car Rental Center, get on 215 (Bruce Woodbury Beltway) and travel west to I-15 North. Exit onto I-15 North and continue eight miles past downtown and you will come to the Northern loop of the 215 Beltway. Go west on the 215 Beltway another eight miles until you come to Decatur Blvd. Turn north on Decatur and follow four miles to the facility.

FROM UTAH OR NORTHERN NEVADA (Ely, Elko are Rt. 93) (Interstate 15 heading south)

Heading south on I-15, take the 215 West Beltway, (Exit 52) (RH lane exit). This will be after you pass Las Vegas Motor Speedway. Continue on 215 west until you come to Decatur Blvd. Take a right at Decatur Blvd. Exit (will be heading north). Decatur runs right into the facility at the foot of the mountain and follow directional signs. Once at the facility follow signs to the shotgun venue.

FROM CALIFORNIA (Interstate 15 heading north)

Coming into Las Vegas on I-15, continue past downtown another eight miles until you come to the 215 Beltway West. Go west on the Beltway eight miles until you come to Decatur Blvd. Turn north on Decatur and follow to the end (about four miles). It will bring you right to the facility.

FROM ARIZONA

Coming from Kingman stay on 95, or coming from Laughlin area, take 95 towards Las Vegas. Once you hit 95, it turns into 515/95 and continues toward and through downtown Las Vegas. Once you are in the downtown area, take I-15 North (Salt Lake City) and continue north on I-15 eight miles until you see the sign that says 215 West (only way it goes). Go west on the 215 Beltway eight miles until you come to Decatur blvd. Turn north on Decatur and follow to the end (about four miles). It will bring you right to the facility.

FROM RENO (Tonopah, Fallon area)

Coming into Las Vegas on 95, exit Durango, turn right. Follow Durango to 215. Turn left (East) on 215 to Decatur Blvd.Then left (North) on Decatur four miles to Clark County Shooting Complex.

Host Hotels

ALIANTE HOTEL

702-692-7777 for reservations book under code NVSTA20 INQUIRE ABOUT HOTEL'S GUN POLICY Cut off 10/01/2020

FAIRFIELD INN by MARRIOTT Northwest

5701 Sky Point Ďr. Las Vegas NV 89130 Non Gaming, Non Smoking 702-466-1021 Code: NSTA-1 King, NSTB- 2 Qweens – Cut off 10/03/2020

SANTA FE HOTEL & CASINO

Call 866-767-7771 and ask to book under code ACINSTS https://santafestation.sclv.com/hotel and enter code ACINSTS PROPERLY CASED GUNS ALLOWED ON PROPERTY Cut off 10/01/2020

ATA NEVADA HOA CHAMPIONS

Many of the ATA records have been lost or are incomplete for HOA. We would like to recognize all the shooters winning this award. The Nevada State Trapshooting Association would like any information showing HOA Champions so that those individuals can be recognized for their accomplishments.

| YEAR | NAME | SCORE | YEAR | NAME | SCORE |
|------|------------------|-----------|------|-------------------|-----------|
| 1964 | Bill Everhart | 565x 600 | 1999 | Steve Carmichael | 1077x1100 |
| 1965 | | | 2000 | Sam Pemelton | 778x 800 |
| 1966 | | | 2001 | | |
| 1967 | Dan Orlich | 757x 800 | 2002 | | |
| 1968 | | | 2003 | Sam Curtis | 780x 800 |
| 19 | | | 2004 | Mike Gallagher | 777x 800 |
| 1976 | Paul Syphus | 761x 800 | 2005 | Eli Walker | 869x 900 |
| 1977 | Dick Goodwill | 766x 800 | 2006 | Steve Carmichael | 875x 900 |
| 1978 | Jim Drengson | 853x 900 | 2007 | Eli Walker | 861x 900 |
| 1979 | Duane Scott | 845x 900 | 2008 | Eli Walker | 870x 900 |
| 1980 | Jim Drengson | 764x 900 | 2009 | Rich Bullard, Jr. | 887x 900 |
| 1981 | Jim Heckroth | | 2010 | Jerry Parr | 856x 900 |
| 1982 | Bob Thruston | 861x 900 | 2011 | Eli Walker | 872x 900 |
| 1983 | | | 2012 | Rich Bullard, Jr. | 679x 700 |
| 1984 | | | 2013 | Rich Bullard, Jr. | 968x1000 |
| 1985 | Pat Moore | | 2014 | Rich Bullard, Jr. | 766x 800 |
| 1986 | | | 2015 | Jacob Eval | 746x 800 |
| 1987 | Jim Drengson | 873x 900 | 2016 | Jerry Parr | 827x 900 |
| 1988 | | | 2017 | Rich Bullard, Jr. | 1145x1200 |
| 1989 | Mike Gallagher | 1168x1200 | 2018 | Rich Bullard, Jr. | 1141x1200 |
| 1990 | Bob Clement | 865x 900 | 2019 | Jacob Eval | 1147x1200 |
| 1991 | Steve Carmichael | 875x 900 | 2020 | Rich Bullard Jr. | 831x 900 |
| 1992 | Jim Heckroth | 875x 900 | | | |
| 1993 | Jim Heckroth | 1080x1100 | | | |
| 1994 | Jim Heckroth | 1073x1100 | | | |
| 1995 | Jim Heckroth | 1069x1100 | | | |
| 1996 | Jim Heckroth | 1059x1100 | | | |
| 1997 | Joe Ramos, Jr. | 763x 800 | | | |
| 1998 | Jim Heckroth | 1064x1100 | | | |

General Information for All Shooters

- 1. Solid Orange White Flyer targets will be thrown on all fields.
- 2. Doubles will be shot in two 25 pair sub events.
- 3. Shooters, winning or tying for class in any singles or doubles event in this program, will be advanced at least one class for the next like event. There will be no class advances on Tuesday and Wednesday. Should you earn yardage in any Handicap event, it shall be your duty to report to the Handicap chairman or his designee for earned yardage punches before the start of the next Handicap event. Trophies for HOA and HAA shall be based on classification at sign up.
- 4. PLEASE CHECK YOUR SCORE AFTER FIRING AT EACH 5 TARGETS. Any single score not clearly marked DEAD with X or /, or O for a lost target, will be considered a lost target. If a target is marked dead or lost, when in fact it was not marked correctly, then dead needs to be clearly written, or the target will be considered lost.

5. NSTA Disclaimer

By entering the competition, every person agrees to accept all official decisions and to abide by ATA rules. By the act of classifying and participating, each person has indicated they assume and accept full responsibility for themselves and their minor children, for bodily injury, death, or loss of personal property and expenses as a result of inherent risks and dangers.

- All shooters are invited to attend the Nevada State Shoot. Cross registration of targets will be available at this tournament. All added money in this shoot is open to all shooters.
- 7. Shells will be available at the gun club. No other shells may be sold on the club grounds. Reloads may be used throughout the entire Tournament, provided they conform to ATA regulations. All shells are subject to inspection at any time. Any shooter found using ammunition exceeding standard trap loads will be disqualified and will forfeit entry fees, purses and options.
- 8. All shooters will be charged a daily NSTA fee of \$3.00 and an ATA fee of \$3.00
- Management reserves the right to refuse any entry or to disqualify anyone who interferes with or disturbs the harmony of this shoot in any manner. The NSTA reserves the right to modify this shoot if necessary.
- 10. Any shooter who wants to re-squad or misses his squad etc., will be charged a \$20.00 resquading fee provided such instances are not managements fault. If you resquad, you will be placed on the same bank as your original squad would have shot.
- 11. ALL SHOOTERS MAKE SURE YOUR ADDRESS IS CORRECT ON YOUR PLAS-TIC CARD. THE CORRECT ADDRESS IS REQUIRED IN ORDER THAT MONEY YOU WIN CAN BE MAILED TO YOU.
- 12. IMPORTANT NOTE: PLEASE PICK UP ALL TROPHIES BY SUNDAY
- 13. Trophies will be available in the Shotgun Center, Fri., Sat., and Sun. 12:00 to 5:00. Trophies will not be mailed.

Minimum Target Requirements For All

To avoid penalty yardage, the number of targets required to be shot in the previous two years (September 1, 2018 - August 31, 2020) and the present year (September 1, 2020 to State Shoot) combined totals are:

Singles – 1,000 targets or classified at least Class B Doubles – 500 targets or classified at least Class B Handicap -1,000 targets or classified at least at the 21 yard line for Sub-Juniors, Juniors, and Lady I&II and 23 yard line for all others

The 2020 State Team Requirements

1000 SINGLES, 1000 HANDICAP, and 500 DOUBLES targets. Eligibility for the State Team also requires that the shooter must shoot the three Championship Events at the State Shoot along with shooting three different gun clubs within the current target year.

16 YARD CLASSIFICATION

| Class / | 4A | 97% and over |
|---------|----|-------------------|
| Class | A | 94% and under 97% |
| Class | В | 91% and under 94% |
| Class | C | 88% and under 91% |
| Class | D | under 88% |

DOUBLES CLASSIFICATION

| Class / | 4A | .93% and ov | /er |
|---------|----|-------------|----------|
| Class | Α | .89% and ur | nder 93% |
| Class | B | .85% and ur | nder 89% |
| Class | C | .78% and ur | nder 85% |
| Class | D | under 78%. | |

HANDICAP YARDAGE GROUPS (19-21.5), (22-24.5), (25-27)

ALL TIES FOR MONEY WILL DIVIDE UNLESS OTHERWISE STATED

MAKE SURE YOU HAVE YOUR 2021 PAPER ATA CARD WITH CURRENT AVERAGES

SHOOT OFFS

Ties in Singles, Doubles, and Handicap, will carry over to the next like event, whenever possible except for Championship Events. Ties in Handicap Events, where there is a yardage change, will carry over, only, with the approval of all participating shooters, otherwise, those events will be shot off each day. SHOOT OFF PARTICIPANTS MUST REPORT TO THE CLASSIFICATION WINDOW WITIN 10 MINUTES OF THE CALL FOR SHOOT OFFS OR FORFEIT.

CATEGORY SHOOTERS

It is your responsibility to notify the handicap committee of your special classification:

LADY I.....UNDER 55 SUB-JUNIOR.....UNDER 15 JUNIOR GOLD.....18, & UNDER 23 VETERAN......65, & UNDER 70

| LADY II | 55 & OVER |
|-------------|-----------------|
| JUNIOR | 15, & UNDER 18 |
| SUB-VETERAN | .55, & UNDER 65 |
| SR. VETERAN | .70 & OVER |

EMPTIES

In search of parity and protection to the shooters, no one will be allowed to pick up empty shells on the trap fields. If you want your empties, please transfer them directly from your gun to your pouch.

RVs and CAMPERS

The Clark County Shooting Range has 80 RV spaces available for this tournament. Each space has full hook-ups including sewer. Spaces are available for \$30.00/ night. Spaces not reserved by September 13, 2020 will be released to the public. RV spaces may be reserved at: lindahand339@gmail.com or call:

> H. 702-565-1047 C. 702-245-6016

VENDORS

Vendor spaces are available for \$30.00/day. (RV/Vendor combo- \$30.00/day) For those vendors not requiring RV space and no electric, there is ample vending space between the parking lot and the main sidewalk behind the firing line. Any vendor space in this area is also \$30.00/day and you may set up anywhere you choose in this area. For a vendor space, contact: Linda Hand at:

H. 702-565-1047 C. 702-245-6016

LOCKERS & GOLF CARTS

We have a limited number of lockers for secure overnight gun storage. Lockers are \$6.00 per night. Golf Carts are \$28 for 3 hours; \$55 per day. To reserve, contact Betty Jane at: (702) 455-2002

TARGETS

Targets will be the standard Solid Orange White Flyer

NON-RESIDENT SHOOTERS

It is your responsibility to see that your state of origin is recorded properly on your entry cards to be eligible for 2020 out of state awards.

ANNUAL MEETING

The Annual Meeting will be held Saturday, October 24, 2020 after the first 100 Singles, on the Shotgun Center patio. Meeting agenda items, and nominations for Delegate, and three Directors, must be presented to the N.S.T.A. Secretary in writing on or before October 21, 2020. YOU MUST HAVE A VALID 2021 A.T.A. CARD TO VOTE! A copy of the N.S.T.A. by-laws may be viewed at: www.nvtrap.com

ATTENDANCE PINS

A special pin has been designed for this year's State Shoot and will be given to everyone who enters the shoot.

100 STRAIGHT PINS

Newly designed 100, and 200 straight pins will be available this year.

2020 NEVADA STATE TEAM

Due to a conflict with the ATA target year end and the State program printing deadline, the 2020 averages were not available at print time. The averages for eligible shooters will be calculated when the 2020 records are final. The 2020 State Team will be recognized at the annual meeting.

NEVADA JACKPOT FIFTIES (perpetual purse)

The Nevada Jackpot 50s Option will be available in 5 handicap events at the 2020 State Shoot starting Wednesday October 22nd through the State Handicap Championship on Sunday October 27th.

Las Vegas Option (1+2, 2+3, 3+4, 1+3, 1+4, 2+4) \$5.00 ea. \$30.00

Any two 25 straights pays 50% of the balance in the appropriate jackpot not including the current events entries, ties divide.

Balances will be posted at the Handicap Window before each eligible event.

NEVADA STATE SHOOT TROPHIES

TUESDAY, OCTOBER 20

EVENT 1 & 2

\$5 of each Entry Returned to Winner of each Class or Yardage Group

WEDNESDAY, OCTOBER 21

EVENT 3 (Open)

White Flyer Singles Class AA, A, B, C & D Lady I, Lady II, Junior, Sub-Junior, Junior Gold Sub-Veteran, Veteran and Senior Veteran

EVENT 4 (Open)

President's Handicap

(19-21.5) (22-24.5) (25-27) Lady I, Lady II, Junior, Sub-Junior, Junior Gold Sub-Veteran, Veteran and Senior Veteran

EVENT 5 (Open) Browning Doubles

Class AA, A, B, C & D Lady I, Lady II, Junior, Sub-Junior, Junior Gold Sub-Veteran, Veteran and Senior Veteran

THURSDAY, OCTOBER 22

EVENT 6 (Open) Doubles Class Championship Class AA, A, B, C & D Lady I, Lady II, Junior, Sub-Junior, Junior Gold Sub-Veteran, Veteran and Senior Veteran

EVENT 7 (Open)

Friends of the N.S.T.A Singles Class Championship

Class AA, A, B, C & D Lady I, Lady II, Junior, Sub-Junior, Junior Gold Sub-Veteran, Veteran and Senior Veteran

EVENT 8 (Open)

Delegate's Handicap

Champion, Runner Up — (19-21.5) (22-24.5) (25-27) Lady I, Lady II, Junior, Sub-Junior, Junior Gold Sub-Veteran, Veteran and Senior Veteran

Nevada State Shoot Trophies (cont'd)

FRIDAY, OCTOBER 23

EVENT 9 (Open)

Road Kill Grill Handicap

Champion, Runner Up, & Winner each Group - (19-21.5) (22-24.5) (25-27) Lady I, Lady II, Junior, Sub-Junior, Junior Gold Sub-Veteran, Veteran and Senior Veteran

EVENT 10 (Open)

Champion Awards Handicap

Champion, Runner Up, & Winner each Group - (19-21.5) (22-24.5) (25-27) Lady I, Lady II, Junior, Sub-Junior, Junior Gold Sub-Veteran, Veteran and Senior Veteran

SATURDAY, OCTOBER 24

EVENT 11

Nevada State Singles Championship NEVADA RESIDENTS

Champion & Runner Up Winner in Class AA, A, B, C & D Lady I, Lady II, Junior, Sub-Junior, Junior Gold Sub-Veteran, Veteran and Senior Veteran

NON-RESIDENTS

Champion & Runner Up Winner in Class AA, A, B, C & D Lady I, Lady II, Junior, Sub-Junior, Junior Gold Sub-Veteran, Veteran and Senior Veteran

SUNDAY, OCTOBER 25

EVENT 12 Nevada State Doubles Championship

NEVADA RESIDENTS

Champion & Runner Up Winner of Class AA, A, B, C & D Lady I, Lady II, Junior, Sub-Junior, Junior Gold Sub-Veteran, Veteran and Senior Veteran

NON-RESIDENTS

Champion & Runner Up Winner of Class AA, A, B, C & D Lady I, Lady II, Junior, Sub-Junior, Junior Gold Sub-Veteran, Veteran and Senior Veteran

Nevada State Shoot Trophies (cont'd)

EVENT 13

Nevada State Handicap Championship NEVADA RESIDENTS

Champion, Runner Up — 3rd, 4th, 5th & 6th, & Winner in each Group - (19-21.5) (22-24.5) (25-27) Lady I, Lady II, Junior, Sub-Junior, Junior Gold Sub-Veteran, Veteran and Senior Veteran

NON-RESIDENTS

Same as resident trophies for this event

SPECIAL TROPHIES

High All Around-400 Targets (events 11, 12, 13)

NEVADA RESIDENTS

Champion, Runner Up, & Winner in 5 Classes AA, A, B, C, D Champion, Runner Up, Lady I, Lady II, Junior, Sub-Junior, Junior Gold Sub-Veteran, Veteran and Senior Veteran

NON-RESIDENTS

Champion, Runner Up, & Winner in 5 Classes AA, A, B, C, D Champion, Runner Up, Lady I, Lady II, Junior, Sub-Junior, Junior Gold Sub-Veteran, Veteran and Senior Veteran

High Over All 1,200 Targets (events 3,4,5,6,7,8,9,10,11,12,13)

NEVADA RESIDENTS

HOA Champion & Winner in - 5 Classes AA, A, B, C, D Lady I, Lady II, Junior, Sub-Junior, Junior Gold Sub-Veteran, Veteran and Senior Veteran

NON-RESIDENTS

HOA Champion & Winner in - 5 Classes AA, A, B, C, D Lady I, Lady II, Junior, Sub-Junior, Junior Gold Sub-Veteran, Veteran and Senior Veteran

Masters 300-300 Targets Nevada Residents Only (events 9, 10, 13)

TUESDAY OCTOBER 20, 2020

10:00 AM - PDT



SINGLES WARM-UP

100 16 YD. Targets 5 Classes: AA, A, B, C, D

Targets & Purse.....\$38.00 Class Purse (each class shoots for own money divided 50-30-20%).. \$20.00 Lewis Class (4) divided 60%-40% each.....\$20.00 (\$5.00 of each entry returned to each of five class winners - ties divide)



HANDICAP WARM UP

100 Targets (19-21.5) (22-24.5) (25-27)

| Targets & Purse | \$38.00 |
|--|---------|
| Open Purse (19-27) divided 40-30-20-10% | \$30.00 |
| 25s Option \$5.00 each 25 (4) divided 60-40% | \$20.00 |
| 50s option: \$10.00 each 50 (3) divided 50-30-20% | \$30.00 |
| Lewis Class (4) divided 60%-40% each | \$20.00 |
| (\$5.00 of each entry returned to each of of three vardage groups) | |

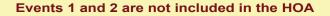
FOUR CORNERS **PROGRESIVE OPTION**

AVAILABLE ON EVENTS 3&4, 7&8 **\$5.00 ENTRY PER OPTION**


Winning shooter must break the 1st 25 and 4th 25 IN singles; 1st 25 and 4th 25 in handicap

~ ties divide ~

Option amount will be posted at Handicap window; 50% to Winner



Welcome to the 2021 Nevada State Trapshooting Championship October 20 - October 25, 2020



WEDNESDAY OCTOBER 21, 2020 9:00 AM - PDT



WHITE FLYER SINGLES

| 100 16 Yard Targets – 5 Classes: AA, A, B, C, D | | |
|---|-------|--|
| Lady I, Lady II, Junior, Sub-Junior, Junior Gold, Sub-Veteran, Veteran, Sr. Veteran | | |
| Targets & Trophies\$ | 38.00 | |
| Class Purse (each class shoots for own money divided 50-30-20%)\$ | 20.00 | |
| Lewis Class (4) divided 60%-40% each\$ | 20.00 | |



PRESIDENT'S HANDICAP

| 100 Targets – Winner in Group - (19-21.5) (22-24.5) (25-2 | 27) |
|---|---------|
| Lady I, Lady II, Junior, Sub-Junior, Junior Gold, Sub-Veteran, Veteran, Sr. | Veteran |
| Targets & Trophies | \$38.00 |
| Open Purse (19-27) divided 40-30-20-10% | \$30.00 |
| Yardage Purse (each group shoots for own money divided 50-30-20%) | \$30.00 |
| Nevada Jackpot \$5.00 six-way 50's (see page 13) | \$30.00 |
| Lewis Class (4) 60-40% | \$20.00 |



BROWNING DOUBLES

| 50 Pair Doubles Targets – 5 Classes: AA, A, B, C, | D |
|---|---------|
| Lady I, Lady II, Junior, Sub-Junior, Junior Gold, Sub-Veteran, Veteran, Sr. | Veteran |
| Targets & Trophies | \$38.00 |
| Class Purse (each class shoots for own money divided 50-30-20%) | \$20.00 |
| Lewis Class (4) divided 60%-40% | \$20.00 |

Events 3, 4 and 5 are included in the HOA

THURSDAY OCTOBER 22, 2020 9:00 AM - PDT



DOUBLES CLASS CHAMPIONSHIP

| 50 pair Doubles Targets – 5 Classes: AA, A, B, C, D | | |
|---|--|--|
| Lady I, Lady II, Junior, Sub-Junior, Junior Gold, Sub-Veteran, Veteran, Sr. Veteran | | |
| Targets & Trophies\$38.00 | | |
| Class Purse (each class shoots for own money) divided 50, 30, 20%)\$20.00 | | |
| Lewis Class (4) divided 60%-40% each class\$20.00 | | |

EVENT 7

FRIENDS OF THE N.S.T.A. SINGLES CLASS CHAMPIONSHIP

100 Singles Targets – 5 Classes: AA, A, B, C, D

| Lady I, Lady II, Junior, Sub-Junior, Junior Gold, Sub-Veteran, Veteran, Sr. | Veteran |
|---|---------|
| Targets & Trophies | \$38.00 |
| Class Purse (each class shoots for own money) 50,30,20%) | \$20.00 |
| Lewis Class (4) 60%-40% each class | \$20.00 |
| Hall of Fame Lewis 50% to HOF 50% to winner | \$20.00 |




DELEGATE'S HANDICAP

100 Targets — Champion, Runner-up,

& Winner each Group - (19-21.5) (22-24.5) (25-27)

| Lady I, Lady II, Junior, Sub-Junior, Junior Gold, Sub-Veteran, Veteran, Sr | . Veteran |
|--|-----------|
| Targets & Trophies | \$38.00 |
| Open Purse (19-27) divided 40-30-20-10% | \$30.00 |
| Yardage Purse (each group shoots for own money divi.50-30-20%) | \$30.00 |
| Nevada Jackpot \$5.00 six-way 50's (see page 13) | \$30.00 |
| Lewis Class (4) 60-40% | \$20.00 |



2020 Donation Season Beneficiaries are: Nevada Hall of Fame

Nevada Youth Shotgun Shooting Association

Thank You to the Individuals Who Have Contributed:

Richard Bullard, Jr. LuAnn Bunn Bill Daniels Tony Del Fante John Fenner Linda Hand Joe Hanley

Jerry Harms LaMoyne Hinricksen Howard Hughes Sam Johnson Mike Kuepper Nick McBride George Murry Wayne Orme Greg Pink Julie Robinson Weston Ross DannyTalbot Beverly Van Wie

Lahontan Valley Claybreakers, Parents & Coaches

FRIDAY OCTOBER 23, 2020

9:00 AM - PDT



ROAD KILL GRILL HANDICAP

100 Targets — Champion, Runner-up,

& Winner each Group - (19-21.5) (22-24.5) (25-27)

Lady I, Lady II, Junior, Sub-Junior, Junior Gold, Sub-Veteran, Veteran, Sr. Veteran

| Targets & Trophies | \$38.00 |
|--|---------|
| Open Purse (19-27) divided 40-30-20-10% HI Gun | |
| Yardage Purse (each group shoots for own money divi.50-30-20%) | |
| Nevada Jackpot \$5.00 six-way 50's (see page 13) | \$30.00 |

\$500 OPEN ADDED MONEY

DONATED BY WHITE FLYER

to be split between Junior & Sub-Junior this event



CHAMPION AWARDS HANDICAP

100 Targets — Champion, Runner-up,

& Winner each Group - (19-21.5) (22-24.5) (25-27)

Lady I, Lady II, Junior, Sub-Junior, Junior Gold, Sub-Veteran, Veteran, Sr. Veteran

| Targets & Trophies | \$38.00 |
|--|---------|
| Open Purse (19-27) divided 40-30-20-10% HI Gun | |
| Yardage Purse (each group shoots for own money divi.50-30-20%) | \$20.00 |
| Nevada Jackpot \$5.00 six-way 50's (see page 13) | |
| Lewis Class (4) 60-40% | |
| | |

\$500 OPEN ADDED MONEY

DONATED BY 2 LAZY 2 to be split between Lady I & Lady II this event

Silver State Special Option – Entry: \$30.00 Played on Friday's Two Handicaps Combined, Event #9 and Event #10

Pot Splits as Follows:

| 1 – \$10.00 | Hi Gun Purse Paid Hi Gun | Total 200 Targets Split 30/20/15/13/12/10 | |
|-------------|-----------------------------|--|---|
| 2 – \$10.00 | Hi Gun Purse Paid Hi Gun | Total 100 Targets Split 30/20/15/13/12/10 | First 50 event 9, plus Last 50 event 10 |
| 3 – \$10.00 | 200 Lewis Paid Hi Gun | Total 200 Targets Split 30/20/15/13/12/10 | Event 9 and Event 10 Ties Divide |

Silver State "Strike it Rich" Drawing

Entry \$10.00. Shooters must compete in both of Friday's Two Handicaps, events #9 & #10. 2 shooters will have their names drawn from participants and each will receive a 5 oz. Silver Shotgun Shell.

SATURDAY OCTOBER 24, 2020 9:00 AM - PDT





2020 Champion — Clayton Phillips

NEVADA STATE SINGLES CHAMPIONSHIP

200 Singles Targets

RESIDENT & NON-RESIDENT NSTA TROPHIES TO:

Champion, Runner Up, & Winners each Class - AA, A, B, C & D Lady I, Lady II, Junior, Sub-Junior, Junior Gold, Sub-Veteran, Veteran, Senior Veteran

> IN ADDITION, THE ATA WILL ALSO PROVIDE TROPHIES FOR NEVADA RESIDENTS WINNERS

\$1,500 OPEN ADDED MONEY \$300 EACH CLASS AA-A-B-C-D 50-30-20%

TIES DIVIDE

| Targets and Trophies | \$76.00 |
|---|---------|
| Class Purse on total 200 | \$20.00 |
| (each class shoots for own money) Divided 50-30-20% | |
| 100s Option, \$10.00 each 100 (2) (each class shoots for own money) | \$20.00 |
| Lewis Class (3) 60%-40% (total 200) | \$20.00 |

SUNDAY October 25, 2020 9:00 AM - PDT





2020 Champion — Rich Bullard Jr

NEVADA STATE DOUBLES CHAMPIONSHIP

50 Pair Doubles Targets

\$1,500 OPEN ADDED MONEY \$300 EACH CLASS

AA-A-B-C-D 50-30-20%

TIES DIVIDE

| Targets & Trophies | \$38.00 |
|---|---------|
| Class Purse (each class shoots for own money) 50%-30%-20% | \$20.00 |
| Lewis Class (3) 60%-40% | \$20.00 |
| 50s Option \$10.00 each (2) 60-40% | \$20.00 |

RESIDENT & NON-RESIDENT NSTA TROPHIES TO:

Champion, Runner Up, & Winners each Class - AA, A, B, C & D Lady I, Lady II, Junior, Sub-Junior, Junior Gold, Sub-Veteran, Veteran, Senior Veteran IN ADDITION, THE ATA WILL ALSO PROVIDE TROPHIES FOR NEVADA RESIDENTS WINNERS





2020 Champion — Rich Bullard Jr

NEVADA STATE HANDICAP CHAMPIONSHIP

100 HANDICAP TARGETS - 3 YDG. GROUPS (19-21.5) (22-24.5) (25-27)

\$1,800 OPEN ADDED MONEY \$600 EACH YARDAGE GROUP 50-30-20%

TIES DIVIDE

| Targets & Trophies | \$38.00 |
|---|---------|
| Open Purse (19-27) divided 40%-30%-20%-10% Hi Gun | \$30.00 |
| Yardage Purse (each group shoots for own money)50%-30%-20% | \$30.00 |
| Nevada Jackpot \$5.00 six-way 50's (see page 13) | \$30.00 |
| Lewis Class (4) divided 60%-40% each | \$20.00 |

RESIDENT & NON-RESIDENT NSTA TROPHIES TO:

Champion, Runner-up, 3rd, 4th, 5th & 6th, Winner in each 3 yardage groups (19-21.5), (22-24.5), (25-27) Lady I, Lady II, Junior, Sub-Junior, Junior Gold, Sub-Veteran, Veteran, Senior Veteran IN ADDITION, THE ATA WILL ALSO PROVIDE TROPHIES FOR NEVADA RESIDENTS WINNERS

SPECIAL TROPHIES

High All Around – 400 Targets (events 11, 12, 13)

NEVADA RESIDENTS

Champion, Runner Up & Winners of the 5 Classes - AA, A, B, C, D Lady I, Lady II, Junior, Sub-Junior, Junior Gold Sub-Veteran, Veteran and Senior Veteran

NON-RESIDENTS

Champion, Runner Up & Winners of the 5 Classes - AA, A, B, C, D Lady I, Lady II, Junior, Sub-Junior, Junior Gold Sub-Veteran, Veteran and Senior Veteran

High Over All 900 Targets (events 6,7,8,9,10,11,12,13)

NEVADA RESIDENTS

Champion, Runner Up & Winners of the 5 Classes - AA, A, B, C, D Lady I, Lady II, Junior, Sub-Junior, Junior Gold Sub-Veteran, Veteran and Senior Veteran

NON-RESIDENTS

Champion, Runner Up & Winners of the 5 Classes - AA, A, B, C, D Lady I, Lady II, Junior, Sub-Junior, Junior Gold Sub-Veteran, Veteran and Senior Veteran

Masters 300 - 300 Targets

Nevada Residents Only (events 9, 10, 13)

PAST CHAMPIONS

SINGLES

| 1949 1950 1951 1952 1953 1954 1955 1956 1957 1958 1959 1960 1961 1962 1963 1964 1965 1966 1967 1968 1969 1970 1971 1972 1973 1974 1975 | Mike Scherupp Al Brundidge Mike Scherupp George Myers Dan Orlich Dan Orlich Dan Orlich Dan Orlich Don Ohnstad Joe Devers Dan Orlich Dan Orlich Joe Devers Joe Guidici Dan Orlich Joe Devers Joe Guidici Dan Orlich Joe Devers Joe Guidici Dan Orlich Joe Devers Joe Guidici Dan Orlich Joe Devers Joe Devers Conley Newby Joe Devers | $193 \times 200 \\ 194 \times 200 \\ 194 \times 200 \\ 196 \times 200 \\ 199 \times 200 \\ 200 \times 200 \\ 198 \times 200 \\ 200 \times 200 \\ 198 \times 200 \\ 199 \times 200 \\ 197 \times 200 \\ 200 \times 200 \\ 197 \times 200 \\ 197 \times 200 \\ 197 \times 200 \\ 199 \times 200 \\ 197 \times 200 \\ 199 \times 200 \\ 199 \times 200 \\ 197 \times 200 \\ 199 \times 200 \\ 199 \times 200 \\ 197 \times 200 \\ 199 \times 200 \\ 190 \times 200 \\ 100 $ | 1985 1986 1987 1988 1990 1991 1992 1993 1994 1995 1996 1997 1998 1999 2000 2001 2002 2003 2004 2005 2006 2007 2008 2009 2010 2011 2012 | Bob Clement Tom Gallagher Jack Elkins Mike Gallagher Bob Clement John Oppio Joe Ramos Sr. John Oppio Jim Heckroth Joe Ramos Sr. Wm. Davenport Dan Harms Joe Ramos, Jr Eli Walker Everett Bradley Sal Mercadante David Bardelli Eli Walker Ken Jones Mark Dagher Beau Nyrehn Mike Gallagher Eli Walker Eli Walker Herther Hertherthertherth | $\begin{array}{c} 199 \times 200\\ 200 \times 200\\ 199 \times 200\\ 199 \times 200\\ 199 \times 200\\ 198 \times 200\\ 200 \times 200\\ 199 \times 200\\ 198 \times 200\\ 200 \times 200\\ 100 $ |
|--|---|--|--|---|--|
| 1972 | Joe Devers | 197 x 200 | 2008 | Eli Walker | 199 x 200 |
| | | | | | |
| 1975 1976 1977 1978 1979 1980 1981 1982 1983 1983 | James Drengson Mike Gallagher Jike Gallagher Jim Heckroth Robert Thruston Frank Kodi Jim Drengson Frank Kodi Frank Kodi Bob Kennedy | 199 x 200 199 x 200 200 x 200 199 x 200 199 x 200 200 x 200 198 x 200 198 x 200 199 x 200 200 x 200 | 2011 2012 2013 2014 2015 2016 2017 2018 2019 2020 | Lester Beatty Robert Clement Evan Martin Robert Clement Richard Bullard, Jr. Jacob Eval Rich Bullard Jr. Eli Walker Jacob Eval Clayton Phillips | 200 × 200 198 × 200 199 × 200 200 × 200 200 × 200 199 × 200 200 × 200 199 × 200 199 × 200 199 × 200 |

WOMEN SINGLES

| 1950 1951 1952 1953 1954 1955 1956 1957 1958 1959 1960 1961 1962 1963 1964 1965 | Mrs. Wm. Nitsche Marion Wadsworth Gloria Mapes Frances Crumley Gloria Mapes Gloria M. Kraemer Lucille Collard Nan Girox Lucille Collard Lucille Collard Gloria M. Kraemer M.B. Shipley Nadine Ljutic Nadine Ljutic | $\begin{array}{c} 175 \times 200 \\ 139 \times 200 \\ 183 \times 200 \\ 183 \times 200 \\ 183 \times 200 \\ 191 \times 200 \\ 192 \times 200 \\ 190 \times 200 \\ 190 \times 200 \\ 190 \times 200 \\ 191 \times 200 \\ 191 \times 200 \\ 178 \times 200 \\ 178 \times 200 \\ 182 \times 200 \\ 185 \times 200 \\ 185 \times 200 \end{array}$ | 1967 1968 1969 1970 1971 1972 1973 1974 1975 1976 1977 1978 1979 1980 1981 1982 | Joan Drackert Marilyn Landolt Marilyn Landolt Joan Drackert Joan Drackert Penney Ohnstadt Ann Huber Sylvia Campbell Penney Ohnstadt Ann Luongo Marilyn Landolt Linda Lestelle Kerry Williams Kerry Williams Janet Moore Michelle Taylor | $\begin{array}{c} 159 \times 200 \\ 193 \times 200 \\ 186 \times 200 \\ 189 \times 200 \\ 186 \times 200 \\ 178 \times 200 \\ 178 \times 200 \\ 189 \times 200 \\ 187 \times 200 \\ 187 \times 200 \\ 189 \times 200 \\ 191 \times 200 \\ 195 \times 200 \\ 195 \times 200 \\ 193 \times 200 \\ 189 \times 200 \\ 189 \times 200 \end{array}$ |
|--|---|---|--|--|---|
| 1965 | Nadine Ljutic | 185 x 200 | 1982 | Michelle Taylor | 189 x 200 |
| 1966 | Shirley Cushing | 175 x 200 | 1983 | Linda L. MacBan | 188 x 200 |

WOMEN SINGLES (cont'd)

| 1984 1985 1986 1987 1988 1989 1990 1991 1992 1993 1994 1995 1996 1997 1998 1999 2000 2001 2002 2003 2004 2005 2006 | Janet Moore Michelle Taylor Janet Moore Michelle Taylor Michelle Taylor Kathy Miner Louise Siemens Diane Serna Kathy Miner Linda Hand Diane Serna Kathy Miner Kathy Miner Kathy Miner Linda Hand Lynn Freeman Linda Hand Linda Hand Kathy Miner Rhonda Valdon Linda Hand Linda Hand Linda Hand Linda Hand Linda Hand Linda Hand | $\begin{array}{c} 195 \times 200\\ 193 \times 200\\ 195 \times 200\\ 195 \times 200\\ 193 \times 200\\ 193 \times 200\\ 190 \times 200\\ 190 \times 200\\ 190 \times 200\\ 194 \times 200\\ 195 \times 200\\ 197 \times 200\\ 197 \times 200\\ 197 \times 200\\ 197 \times 200\\ 195 \times 200\\ 196 \times 200\\ 196 \times 200\\ 194 \times 200\\ 196 \times 200\\ 100 $ | 2007 2008 2010 2011 2012 2013 2014 2014 2015 2016 2017 2018 2019 2020 | Lisa Couch Linda Hand Kathy Miner Jennifer Martin Kathy Miner Lynn Martin Marcia Basso Kathy Miner Tammy Mariluch Kathy Miner Jennifer Parr Kathy Miner Donnette Lewis Lynn Martin Estela Vaden Donnette Lewis Tammy Mariluch- L1 | $195 \times 200 \\ 190 \times 200 \\ 193 \times 200 \\ 189 \times 200 \\ 192 \times 200 \\ 189 \times 200 \\ 173 \times 200 \\ 181 \times 200 \\ 181 \times 200 \\ 192 \times 200 \\ 185 \times 200 \\ 185 \times 200 \\ 186 \times 200 \\ 188 $ |
|--|--|--|--|---|--|
| 2000 | | JUNIOR | SINGLE | S | |
| 1950 1951 1952 | Chan Griswold Jimmy Shugart Donald Ohnstad, Jr. | 177 x 200 154 x 200 153 x 200 | 1986 1987 1988 | Sam Pemelton John Oppio Joe Ramos, Jr. | 193 x 200 191 x 200 199 x 200 |
| 1952 1953 1954 1955 1956 | Donald Ohnstad, Jr. Don Long Jimmy Shugart S. Hollingsworth | 186 x 200 197 x 200 183 x 200 191 x 200 | 1980 1989 1990 1991 1992 | John Oppio Joseph Gotschalk Jacob Haas Brady Neugebauer | 199 x 200 194 x 200 193 x 200 195 x 200 184 x 200 |
| 1957 1958 1959 1960 | S. Hollingsworth James Hunter, Jr. Jimmy Hunter, Jr. Jim Bandy, Jr. | 191 x 200 188 x 200 175 x 200 189 x 200 | 1993 1994 1995 1996 | Matt Draft Matt Draft Matt Draft No Entries | 192 x 200 181 x 200 197 x 200 |
| 1961 1962 1963 | J. W. Hunter, Jr. Tom Bielar J. W. Hunter, Jr. | 196 x 200 192 x 200 195 x 200 | 1997 1998 1999 | Sam Jeffrey No Entries Bert Ramos | 174 x 200 197 x 200 |
| 1964 1965 1966 1967 | Gloria Austin Tom Bielar Greg Stodtmeister unknown | 163 x 200 190 x 200 182 x 200 | 2000 2001 2002 2003 | unknown Stephanie Williams Adam Curtis Adam Curtis | 192 x 200 200 x 200 199 x 200 |
| 1968 1969 1970 | John Griswold unknown Steve Griswold | 193 x 200 183 x 200 | 2004 2005 2006 | Jon Rau Jon Rau Evan Fine | 198 x 200 194 x 200 197 x 200 |
| 1971 1972 1973 1974 | Steve Griswold Charles Sheehan James Broaddus Mark Campbell | 179 x 200 189 x 200 170 x 200 171 x 200 | 2007 2008 2009 2010 | Evan Martin Evan Martin Evan Martin Derek Whitten | 199 x 200 198 x 200 198 x 200 194 x 200 |
| 1975 1976 1977 | Bruce Dallimore Mark Campbell Scott Reese | 178 x 200 179 x 200 195 x 200 | 2011 2012 2013 | Bryce James Bryce James Kyle Hoffmeyer | 197 x 200 195 x 200 194 x 200 |
| 1978 1979 1980 1981 | Mark Zack Joe Hanley Kelly Keetch Aaron Archuleta | 191 x 200 189 x 200 180 x 200 175 x 200 | 2014 2015 2016 2017 | Jacob Eval Kyle Hoffmeyer Justin Jennings Jack Evans | 194 x 200 199 x 200 161 x 200 188 x 200 |
| 1982 1983 1984 | Garrett Brown unknown Joe Ramos, Jr. | 170 x 200 191 x 200 | 2018 2019 | Jadin Loy Shane Collins | 184 x 200 194 x 200 |
| 1985 | Craig Outzen | 174 x 200 | 2020 | Seth Hurst | 193 x 200 |

SUB-JUNIOR SINGLES

| 1981 | Matt Whalen | 122 x 200 | 2002 | Wade Shoemaker | 194 x 200 |
|--------------|--------------------------------------|------------------------|--------------|-------------------------------|----------------------|
| 1982 | Joe Ramos, Jr. | 162 x 200 | 2002 | Cory Schenker | 193 x 200 |
| 1983 | Joe Ramos, Jr. | 180 x 200 | 2004 | Josh Rau | 198 x 200 |
| 1984 | 1984-1985 | unknown | 2005 | Stef Carmichael | 195 x 200 |
| 1986 | Vance DeMars | 174 x 200 | 2006 | Stef Carmichael | 199 x 200 |
| 1987 | John Oppio | 191 x 200 | 2007 | Raleigh Pederson | 191 x 200 |
| 1988 | Joseph Gottschalk | 183 x 200 | 2008 | Raleigh Pederson | 190 x 200 |
| 1989 | Travis Paul | 159 x 200 | 2009 | Derek Whitten | 194 x 200 |
| 1990 | Robert Cooney | 185 x 200 | 2010 | Raliegh Pederson | 197 x 200 |
| 1991 | Bert Ramos | 173 x 200 | 2011 | Cameron Kissick | 193 x 200 |
| 1992 | Gary Wilcox | 190 x 200 | 2012 | Kyle hoffmeyer | 191 x 200 |
| 1993 | Bert Ramos | 192 x 200 | 2013 | Davis Onesian | 172 x 200 |
| 1994 | Bert Ramos | 193 x 200 | 2014 | N/A Dill Durates | 470 000 |
| 1995 | Richard McIntosh | 174 x 200 | 2015 | Bill Burton | 170 x 200 |
| 1996 1997 | Richard McIntosh Richard McIntosh | 187 x 200 | 2016 | Bill Burton | 172 x 200 |
| 1997 | Richard McIntosh | 195 x 200 192 x 200 | 2017 | Jadin Loy | 176 x 200 |
| 1999 | Adam Curtis | 192 x 200 | 2018 | Seth Hurst | 189 x 200 |
| 2000 | Adam Curtis | 197 x 200 | 2019 | Tanner Wilkin | 192 x 200 |
| 2000 | Wade Shoemaker | 192 x 200 | 2020 | Monte Williams | 186 x 200 |
| | | | DICAP | | |
| 1949 | Joe Curry | 98 x 100 | 1986 | James Drengson | 98 x 100 |
| 1950 | George Mosher | 98 x 100 | 1987 | Thomas Gallagher | 98 x 100 |
| 1951 | Jim Simpson | 92 x 100 | 1988 | Pat Moore | 98 x 100 |
| 1952 | Ray A. Śmith | 96 x 100 | 1989 | Kim Atkinson | 98 x 100 |
| 1953 | Dan Orlich | 96 x 100 | 1990 | John Bianchi | 98 x 100 |
| 1954 | Gloria Mapes | 98 x 100 | 1991 | John Butcher | 97 x 100 |
| 1955 | Newt Crumley | 97 x 100 | 1992 | Ken Seeber | 100 x 100 |
| 1956 | Gil Flook | 96 x 100 | 1993 | Bob Clement | 98 x 100 |
| 1957 | Ted Morrell | 93 x 100 | 1994 | Kevin Roach | 99 x 100 |
| 1958 | Don Ohnstad | 98 x 100 | 1995 | Steve Carmichael | 98 x 100 |
| 1959 | James Hunter | 84 x 100 | 1996 | Wayne Thompson | 98 x 100 |
| 1960 | Mike Scherupp | 96 x 100 | 1997 | Jason Sells | 97 x 100 |
| 1961 | Les Kofoed | 94 x 100 | 1998 | Steve Carmichael | 97 x 100 |
| 1962 | Tom Bielar | 96 x 100 | 1999 | Sal Mercandante | 97 x 100 |
| 1963 | Thomas Bielar | 93 x 100 | 2000 | William Davenport | 98 x 100 |
| 1964 1965 | Paul Mann R.M. Dixon | 92 x 100 | 2001 2002 | Eli Walker | 96 x 100 |
| 1965 | Larry Smith | 98 x 100 97 x 100 | 2002 | Greg McMillen Carter Miner | 99 x 100 99 x 100 |
| 1967 | Paul Syphus | 97 x 100 91 x 100 | 2003 | S. Hornbarger | 99 x 100 97 x 100 |
| 1968 | Dan Orlich | 94 x 100 | 2004 | Robert McDonald | 97 x 100 |
| 1969 | Marcia Schwartz | 96 x 100 | 2006 | Richard Acheson | 97 x 100 |
| 1970 | Dan Orlich | 97 x 100 | 2007 | Richard Kissick | 96 x 100 |
| 1971 | Herb Dobberstein | 95 x 100 | 2008 | Douglas Dack | 97 x 100 |
| 1972 | Joe Devers | 96 x 100 | 2009 | Kyle Hoffmeyer | 100 x 100 |
| 1973 | C.W. Sturgis | 92 x 100 | 2010 | Gregory Ballard | 99 x 100 |
| 1974 | Allen Kelly | 97 x 100 | 2011 | Howard Hughes | 96 x 100 |
| 1975 | Penny Ohnstad | 93 x 100 | 2012 | Eli Walker | 96 x 100 |
| 1976 | Dennis Fusaro | 97 x 100 | 2013 | Rich Bullard, Jr. | 98 x 100 |
| 1977 | Duane Scott | 98 x 100 | 2014 | Howard Hughes | 92 x 100 |
| 1978 | Linda Lestell | 96 x 100 | 2015 | Mike Gregersen | 96 x 100 |
| 1979 | M. Dominguez | 97 x 100 | 2016 | Stan Gorsh | 95 x 100 |
| 1980 | Phil Nelson | 98 x 100 | 2017 | Sam Ford | 96 x 100 |
| 1981 | James Heckroth | 98 x 100 | 2018 | Weston Ross | 97 x 100 |
| 1982 | Ron Tseu | 98 x 100 | 2019 | Estela Vaden | 99 x 100 |
| 1983 | Tex Martin | 95 x 100 | 2020 | Rich Bullard Jr. | 83 x 100 |
| 1984 1985 | Pat Moore Jim Johnson | 100 x 100 | | | |
| 1900 | JITT JUTITSON | 98 x 100 | | | |

DOUBLES

| 1949 | Mike Scherupp | 82 x 100 | 1985 | Pat Moore | 97 x 100 |
|--------------|------------------------------|------------------------|--------------|--------------------------------|------------------------|
| 1950 | George Mosher | 90 x 100 | 1986 | Robert Clemente | 100 x 100 |
| 1951 | J.C. Shugart | 81 x 100 | 1987 | Ed Bernardelli | 98 x 100 |
| 1952 | Duke Lindeman | 96 x 100 | 1988 | Pat Moore | 99 x 100 |
| 1953 | Phil Miller | 98 x 100 | 1989 | Pat Moore | 100 x 100 |
| 1954 | Al Ljutic | 90 x 100 | 1990 | Kim Atkinson | 100 x 100 |
| 1955 | Joe Burgy | 95 x 100 | 1991 | John Oppio | 99 x 100 |
| 1956 | Dan Orlich | 99 x 100 | 1992 | John Dunn | 95 x 100 |
| 1957 | Joe Devers | 98 x 100 | 1993 | John Oppio | 99 x 100 |
| 1958 | Dan Orlich | 98 x 100 | 1994 | Mike Gallagher | 99 x 100 |
| 1959 | Don Ohnstad | 95 x 100 | 1995 | Gerald Matys | 98 x 100 |
| 1960 | Joe Devers | 97 x 100 | 1996 | Sam Penelton | 98 x 100 |
| 1961 | Dan Orlich | 96 x 100 | 1997 | Eli Walker Steve Carmicheal | 99 x 100 |
| 1962 1963 | Dan Orlich Dan Orlich | 95 x 100 97 x 100 | 1998 1999 | Ron Wilson | 99 x 100 100 x 100 |
| 1963 | Wyeth Everhart | 97 x 100 98 x 100 | 2000 | Sam Penelton | 99 x 100 |
| 1965 | Wyeth Everhart | 97 x 100 | 2000 | Mark Dagher | 98 x 100 |
| 1966 | Joe Devers | 98 x 100 | 2001 | Tracy Delfante | 99 x 100 |
| 1967 | unkown | 30 x 100 | 2002 | Gerald Matys | 100 x 100 |
| 1968 | Wyeth Everhart | 97 x 100 | 2004 | Mike Gallagher | 99 x 100 |
| 1969 | Wyeth Everhart | 95 x 100 | 2005 | Mark Dagher | 99 x 100 |
| 1970 | Wyeth Everhart | 97 x 100 | 2006 | Stef Carmichael | 99 x 100 |
| 1971 | Wyeth Everhart | 91 x 100 | 2007 | Eli Walker | 97 x 100 |
| 1972 | Joe Devers | 97 x 100 | 2008 | Nick Uhart | 99 x 100 |
| 1973 | Ed Bernardelli | 96 x 100 | 2009 | Eli Walker | 100 x 100 |
| 1974 | Joe Devers | 97 x 100 | 2010 | Rich Bullard Jr. | 97 x 100 |
| 1975 | Wyeth Everhart | 95 x 100 | 2011 | Bryce James | 99 x 100 |
| 1976 | Louis Lemaire | 94 x 100 | 2012 | Ron Christensen | 99 x 100 |
| 1977 | Tom Caron | 98 x 100 | 2013 | Evan Martin | 98 x 100 |
| 1978 | Terry McCreary | 95 x 100 | 2014 | Eli Walker | 98 x 100 |
| 1979 | Wyeth Everhart | 99 x 100 | 2015 | Evan Martin | 97 x 100 |
| 1980 | Dick Goodwill | 99 x 100 | 2016 | Eli Walker | 98 x 100 |
| 1981 | Pat Moore | 97 x 100 | 2017 | Greg Cordes | 93 x 100 |
| 1982 1983 | Joe Devers James Heckroth | 97 x 100 | 2018 2019 | Jacob Eval Jacob Eval | 99 x 100 96 x 100 |
| 1983 | Pat Moore | 97 x 100 99 x 100 | 2019 | Rich Bullard Jr. | 87 x 100 |
| 1904 | Fat MODIE | | | | 07 × 100 |
| | | | ROUND | | |
| 1949 | Mike Scherupp | 371 x 400 | 1969 | Joe Devers | 385 x 400 |
| 1950 | George Mosher | x 400 | 1970 | Dan Orlich | 386 x 400 |
| 1951 | Jim Simpson | 344 x 400 | 1971 | Paul Syphus | 377 x 400 |
| 1952 1953 | George Myers Phil Miller | 374 x 400 391 x 400 | 1972 1973 | Joe Devers Ed Bernardelli | 386 x 400 |
| 1953 | Al Ljutic | 384 x 400 | 1973 | Ed Bernardelli | 382 x 400 385 x 400 |
| 1955 | Dan Orlich | 386 x 400 | 1975 | Dick Goodwill | 383 x 400 |
| 1956 | Dan Orlich | 392 x 400 | 1976 | James Drengson | 383 x 400 |
| 1957 | Joe Devers | 383 x 400 | 1977 | Terry McCreary | 393 x 400 |
| 1958 | Dan Orlich | 389 x 400 | 1978 | Jim Drengson | 387 x 400 |
| 1959 | Dan Orlich | 374 x 400 | 1979 | Robert Thruston | 387 x 400 |
| 1960 | Joe Devers | 389 x 400 | 1980 | Dick Goodwill | 389 x 400 |
| 1961 | Dan Orlich | 381 x 400 | 1981 | James Heckroth | 389 x 400 |
| 1962 | Joe Devers | 386 x 400 | 1982 | Joe Devers | 390 x 400 |
| 1963 | Dan Orlich | 376 x 400 | 1983 | James Heckroth | 380 x 400 |
| 1964 | Wyeth Everhart | 387 x 400 | 1984 | Pat Moore | 397 x 400 |
| 1965 | Joe Devers | 385 x 400 | 1985 | Terry McCreary | 393 x 400 |
| 1966 | Joe Devers | 385 x 400 | 1986 | James Drengson | 395 x 400 |
| 1967 | Dan Orlich | 380 x 400 | 1987 | Ed Bernardelli | 394 x 400 |
| 1968 | Dan Orlich | 387 x 400 | 1988 | Pat Moore | 395 x 400 |
| | | | | | |

Thank You Sponsors Your Generous Support

Contributes to the Success of these Events

Champion Awards White Flyer Stellar Pool Service Fiocchi Ammunition Sportsman's Warehouse

2nd Amendment Guns Rio Vista Barber Shop Controlled Pair Munitions Draft House Browning Road Kill Grill

N.S.T.A. PAST PRESIDENTS

1973.....Paul Syphus 1974....Joe Devers 1975.....Ed Bernardelli 1976.....Al Kelly 1977.....Howard Levine 1978.....Jim Heckroth 1979.....Gayle Reese 1979.....David Clairborne 1980.....Dan Bullard 1981.....Robert Estrella 1982-83.....Kay Goodwill 1984.....Chuck Fleming 1987-88.....Bob Clement 1989-90.....Bruno Mastelotto 1989-90.....Bruno Mastelotto 1991.....Vern Conley

ALL AROUND

| 1989 1990 1991 1992 1993 1994 1995 1996 1997 1998 1999 2000 2001 2002 2003 2004 | Mike Gallagher Kim Atkinson Steve Carmichael Jim Heckroth Jim Heckroth Sam Penelton Vince Bianco Joe Ramos, Jr. Steve Carmichael Gerald Matys Sam Penelton Sal Mercadante Eli Walker Adam Curtis Sal Mercadante | 392 x 400 391 x 400 389 x 400 394 x 400 395 x 400 389 x 400 388 x 400 391 x 400 391 x 400 391 x 400 390 x 400 388 x 400 393 x 400 383 x 400 | 2006 2007 2008 2009 2010 2011 2012 2013 2014 2015 2016 2017 2018 2019 2020 | Sal Mercadante Richard Kissick Rich Bullard Jr. Rich Bullard Jr, Jerry Parr Eli Walker Rich Bullard Jr Rich Bullard Jr Evan Martin Eli Walker Rich Bullard Jr. Eli Walker Jacob Eval Rich Bullard Jr. | $\begin{array}{c} 393 \times 400 \\ 387 \times 400 \\ 388 \times 400 \\ 398 \times 400 \\ 394 \times 400 \\ 390 \times 400 \\ 391 \times 400 \\ 382 \times 400 \\ 382 \times 400 \\ 388 \times 400 \\ 383 \times 400 \\ 388 \times 400 \\ 388 \times 400 \\ 382 \times 400 \\ 382 \times 400 \\ 382 \times 400 \\ 325 \times 400 \\ 325 \times 400 \\ \end{array}$ |
|--|---|--|--|--|--|
| 2003 2004 2005 | Adam Curtis Sal Mercadante Eli Walker | 394 x 400 383 x 400 389 x 400 | 2020 | Rich Bullard Jr. | 325 x 400 |
| | | | | | |

WOMEN ALL AROUND

| | | | 2001 | Linda Hand | 370 X 400 |
|------|-------------------|-----------|------|--------------------|-----------|
| 1963 | Nadine Ljutic | 352 x 400 | 2002 | Rhonda Valdon | 378 x 400 |
| 1968 | Marilyn Landolt | 357 x 400 | 2003 | Linda Hand | 381 x 400 |
| 1969 | Marilyn Landolt | 341 x 400 | 2004 | Linda Hand | 374 x 400 |
| 1970 | Penny Ohnstad | 349 x 400 | 2005 | Linda Hand | 378 x 400 |
| 1972 | Penny Ohnstad | 334 x 400 | 2006 | Linda Hand | 379 x 400 |
| 1973 | Ann Huber | 327 x 400 | 2007 | Linda Hand | 375 x 400 |
| 1978 | Linda Lestell | 371 x 400 | 2008 | Linda Hand | 377 x 400 |
| 1979 | Kerry Williams | 364 x 400 | 2009 | Kathy Miner | 364 x 400 |
| 1985 | Bobbie Jo Woolley | 376 x 400 | 2010 | Jennifer Martin | 366 x 400 |
| 1987 | Michelle Taylor | 369 x 400 | 2011 | Kathy Miner | 362 x 400 |
| 1988 | Michelle Taylor | | 2012 | Lynn Martin | 367 x 400 |
| 1989 | Kathy Miner | 345 x 400 | 2013 | Lynn Martin | 355 x 400 |
| 1990 | Kathy Miner | 372 x 400 | 2014 | Jennifer Parr | 349 x 400 |
| 1991 | Kathy Miner | 373 x 400 | 2015 | Lynn Martin | 356 x 400 |
| 1992 | Diana Serna | 345 x 400 | 2016 | Jennifer Parr | 377 x 400 |
| 1993 | Linda Lestell | 369 x 400 | 2017 | Lynn Martin | 342 x 400 |
| 1994 | Kathy Miner | 378 x 400 | 2018 | Lynn Martin-Lii | 360 x 400 |
| 1995 | Kathy Miner | 357 x 400 | | Jennifer Parr-LI | 352 x 400 |
| 1996 | Linda Hand | 375 x 400 | 2019 | Estela Vaden- LII | 364 x 400 |
| 1997 | Linda Hand | 370 x 400 | | Donnette Lewis-LI | 288 x 400 |
| 1998 | Linda Hand | 371 x 400 | 2020 | Tina Shegamura-Lii | 325 x 400 |
| 1999 | Linda Hand | 381 x 400 | | Tammy Mariluch-LI | 303 x 400 |
| 2000 | Linda Hand | 379 x 400 | | - | |

| A.T.A. REBATE | | | | | | | |
|-------------------------|---------|--|--|--|--|--|--|
| 2020 Member Dues Rebate | \$ 468 | | | | | | |
| 2020 Fees Rebate | \$ 822 | | | | | | |
| 2020 Life Member Rebate | \$ 388 | | | | | | |
| Total | \$1,678 | | | | | | |