6 Days, 13 Events

NVTRAP.COM

NEVADA STATE SHOOT

> Las /egas

**NEVADA STATE** 

TRAPSHOOTING ASSOCIATION

# NEVADA STATE TRAPSHOOT

# October 19-24, 2021


Clark County Shooting Complex Las Vegas, NV



SQUAD AT PRESQUAD.COM

# Welcome to the 2022 Nevada State Trapshooting Championship

October 19th - October 24th, 2021



SQUAD AT PRESQUAD.COM

# **Table of Contents**

Directions & Hotels	2
Clark County Shooting Complex	
RVs & Campers	
Vendors	
Lockers & Golf Carts	
Nevada State Trapshooting Association	3
Officers 2020-2021	
Annual Meeting	
NSTA Past Presidents	
Registration Certificate	
ATA Rebate	
President's Message	5
General Information for All Shooters	6
Nevada State Team Requirements	7
2022 State Team Requirements	
2021 Nevada State Team	
Handicapping & Classification	8
Options & Added Money	9
Nevada State Shoot Events	
Event 1 - Singles Warm-Up	
Event 2 - Handicap Warm-Up	
Event 3 - White Flyer Singles	
Event 4 - President's Handicap	
Event 5 - Browning Doubles	
Event 6 - Doubles Class Championship	
Event 7 - Friends of the NSTA Singles Class Championship	
Event 8 - Road Kill Grill Handicap	
Event 9 - Champion Awards Handicap	
Event 10 - Nevada State Doubles Championship	
Event 11 - Nevada State Singles Championship	
Event 12 - Delegate's 50 Bird Handicap Warm Up	
Event 13 - Nevada State Handicap Championship	
Special Trophies	19
Past Champions	

# **Directions & Hotels**

# **Clark County Shooting Complex**

11357 N. Decatur Blvd, Las Vegas, NV 89131 (702) 455-2007

## **Host Hotel Info:**

#### Santa Fe Hotel & Casino

Call 866.767.7770 for reservations. Book under group code ACITRAP.

#### PROPERLY CASED GUNS ALLOWED ON PROPERTY.

Cut off: 10/01/2021

#### 2 Aliante Hotel

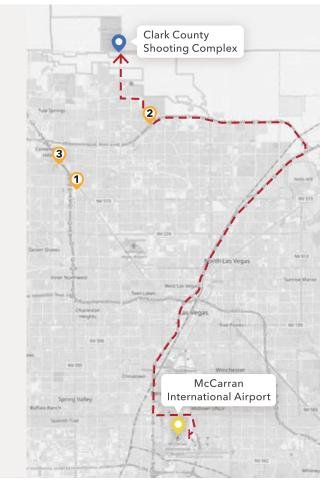
Call 702.692.7777 for reservations

INQUIRE ABOUT HOTEL'S GUN POLICY.

#### Fairfield Inn by Marriott Northwest

Call 702.466.1021 for reservations.

NON GAMING, NON SMOKING.



# **RVs & Campers**

The Clark County Shooting Range has 70 RV spaces available for this tournament. Each space has full hook-ups including sewer. Spaces are available for \$35.00/night. Spaces not paid by

September 13, 2021 will be released to the public. RV spaces may be reserved by contacting Linda Hand at:

Email: lindahand339@gmail.com **Call:** H. 702-565-1047 C. 702-245-6016

# Vendors

Vendor spaces are available for \$35.00/day (RV/Vendor combo-\$35.00/day). For those vendors not requiring RV space and no electric, there is ample vending space between the parking lot and the main sidewalk behind the firing line. Any vendor space in this area is also \$35.00/day and you may set up anywhere you choose in this area. For a vendor space, contact Linda Hand at:

#### Email:

lindahand339@gmail.com

**Call:** H. 702-565-1047 C. 702-245-6016

# **Lockers & Golf Carts**

We have a limited number of lockers for secure overnight gun storage. Lockers are \$6.00 per night. Golf carts are \$28 for 3 hours or \$55 per day. To reserve a locker or golf cart, contact Betty Jane at 702-455-2002.

# Nevada State Trapshooting Association

P.O. Box 97878, Las Vegas, NV 89193

# Officers 2020-2021

Gregory Pink	President/Treasurer - Henderson
Tony Del Fante	Vice President - Las Vegas
LuAnn Bunn	Secretary - Las Vegas
Mike Kuepper	Director - Las Vegas
Linda Hand	Director - Henderson
Jerry Harms	Director - Las Vegas
Russ Roberts	Nevada State Delegate - Las Vegas

## **Annual Meeting**

The Annual Meeting will be held Saturday, October 23, 2021 after the first 100 Singles, on the Shotgun Center patio. Meeting agenda items, and nominations for Delegate, and three Directors, must be presented to the N.S.T.A. Secretary in writing on or before October 21, 2021. YOU MUST HAVE A VALID 2022 A.T.A. CARD TO VOTE! A copy of the N.S.T.A. by-laws may be viewed at: <u>www.nvtrap.com</u>

## **NSTA Past Presidents**

1973	Paul Syphus
1974	Joe Devers
1975	Ed Bernardelli
1976	Al Kelly
1977	Howard Levine
1978	Jim Heckroth
1979	Gayle Reese
1979	David Clairborne
1980	Dan Bullard
1981	Robert Estrella
1982-83	Kay Goodwill
1984	Chuck Fleming
1987-88	Bob Clement
1989-90	Bruno Mastelotto
1991	Vern Conley

1992	Bruno Mastelotto
1993	Joe Ramos Sr.
1994-96	Jim Talley
1997-98	Ken Jones
1999-01	Hank Lind
2002-04	Everet Bradley
2005-06	Gary Childers
2007-09	Tony Del Fante
2010-11	Pam Fine
2012-13	Matt Colman
2014-15	Mike Prince
2016	Tony Del Fante
2017	Mike Kuepper
2018-19	Dean Shepardson

#### **Registration Certificate**

This certifies that the NSTA has been authorized to hold a registered shoot at Clark County Shooting Complex, Las Vegas, Nevada, October 19 to October 24, 2021. The Amateur Trapshooting Association Rules govern this shoot and scores will be included in the official record. Cross registration of targets with the P.I.T.A. will be permitted at this tournament. A.T.A. Rebate 2021 Total as of 7/1/21 \$1,967

# **President's Message**

On behalf of the NSTA and the entire State of Nevada, I would like to welcome you to the Nevada State Trapshooting Championships! These Championships are a wonderful way to kick off the 2022 ATA shooting season.

Time to get back to normal! Hope you can join us for that "normal" feeling of putting targets in the air and turning them into orange dust.

This year's State Championships are hosted again by the Clark County Shooting Complex, arguably one of the finest shooting facilities in the country. If you haven't experienced shooting at this facility, I strongly urge you to join us this year. If you are heading to the Fall Grand in Tucson, the Nevada State Trapshooting Championships is a great way to get back into top form and pick up some nice awards!

No matter what Class or Category shooter you are, we continue to work hard to provide an enjoyable and memorable week of shooting in Nevada. We are also focused on providing a wonderful experience for Juniors from all over the country. As the size of these Championships continues to grow, All-American points shooters and trophy shooters are discovering the wonderful opportunity to start the 2022 ATA shooting season strong.

I would like to thank our sponsors and vendors for their continuing participation and encourage our shooters to support them as much as you can.

Since this is my third Championships as President, I look forward to seeing many of you again and welcome shooters joining us for the first time on the field. Enjoy and Shoot well!

Best Regards,

Gregory A. Pink

**President** Nevada State Trapshooting Association

# General Information for All Shooters

- Solid Orange White Flyer targets will be thrown on all fields.
- Doubles will be shot in two 25 pair sub events.
- Shooters, winning or tying for class in any singles or doubles event in this program, will be advanced at least one class for the next like event. There will be no class advances on Tuesday and Wednesday. Should you earn yardage in any Handicap event, it shall be your duty to report to the Handicap chairman or his designee for earned yardage punches before the start of the next Handicap event. Trophies for HOA and HAA shall be based on classification at sign up.
- PLEASE CHECK YOUR SCORE AFTER FIRING AT EACH 5 TARGETS. Any single score not clearly marked DEAD with X or /, or O for a lost target, will be considered a lost target.
- NSTA Disclaimer: By entering the competition, every person agrees to accept all official decisions and to abide by ATA rules. By the act of classifying and participating, each person has indicated they assume and accept full responsibility for themselves and their minor children, for bodily injury, death, or loss of personal property and expenses as a result of inherent risks and dangers.
- All shooters are invited to attend the Nevada State Shoot. Cross registration of targets will be available at this tournament. All added money in this shoot is open to all shooter unless otherwise stated in the program.
- Reloads may be used throughout the entire Tournament, provided they conform to ATA regulations. All shells are subject to inspection at any time. Any shooter found using ammunition exceeding standard trap loads will be disqualified and will forfeit entry fees, purses and options.
- All shooters will be charged a daily NSTA fee of \$3.00 and an ATA fee of \$3.00.

- Management reserves the right to refuse any entry or to disqualify anyone who interferes with or disturbs the harmony of this shoot in any manner. The NSTA reserves the right to modify this shoot if necessary.
- Any shooter who wants to re-squad or misses his squad etc., will be charged a \$20.00 resquading fee provided such instances are not managements fault. If you resquad, you will be placed on the same bank as your original squad would have shot.
- In search of parity and protection to the shooters, no one will be allowed to pick up empty shells on the trap fields. If you want your empties, please transfer them directly from your gun to your pouch.
- A special pin has been designed for this year's State Shoot and will be given to everyone who enters the shoot.
- Newly designed 100, and 200 straight pins will be available this year.
- Cross registration to the P.I.T.A. will be available and encouraged
- ALL SHOOTERS MAKE SURE YOUR ADDRESS IS CORRECT ON YOUR PLASTIC CARD. THE CORRECT ADDRESS IS REQUIRED IN ORDER THAT MONEY YOU WIN CAN BE MAILED TO YOU.
- IMPORTANT NOTE: PLEASE PICK UP ALL TROPHIES BY SUNDAY
- Trophies will be available in the Shotgun Center, Fri., Sat., and Sun. 12:00 to 5:00. Trophies will not be mailed.

MAKE SURE YOU HAVE YOUR 2021 PAPER A.T.A. CARD WITH CURRENT AVERAGES

# Nevada State Team Requirements

# **2022 State Team Requirements**

1000 singles, 1000 handicap, and 500 doubles targets. Eligibility for the State Team also requires that the shooter must shoot the three Championship Events at the State Shoot along with shooting three different gun clubs within the current target year.

# 2021 Nevada State Team

Due to a conflict with the ATA target year end and the State program printing dead-line, the 2021 averages were not available at print time. The averages for eligible shooters will be calculated when the 2021 records are final. The 2021 State Team will be recognized at the annual meeting.

# **Handicapping & Classification**

To avoid penalty yardage, the number of targets required to be shot in the previous two years (September 1, 2019 - August 31, 2021) and the present year (September 1, 2021 to State Shoot) combined totals are:

Singles - 1,000 targets or classified at least Class B

Doubles - 500 targets or classified at least Class B

Handicap - 1,000 targets or classified at least at the 21 yard line for Sub-Juniors, Juniors, and Lady I & II and 23 yard line for all others

#### **16 Yard Classification**

CLASS	SCORE
AA	97% and over
Α	94% and under 97%
Β	91% and under 94%
С	88% and under 91%
D	Under 88%

#### **Doubles Classification**

CLASS	SCORE
AA	93% and over
Α	89% and under 93%
Β	85% and under 89%
C	78% and under 85%
D	Under 78%

#### Handicap Yardage Groups

(19-21.5), (22-24.5), (25-27)

#### **Category Shooters**

It is your responsibility to notify the handicap committee of your special classification.

Lady I Under 55	Lady II 55 & Over
Sub-Junior Under 15	Junior 15 & Under 18
Junior Gold 18 & Under 23	Sub-Veteran 55 & Under 65
Veteran 65 & Under 70	Sr. Veteran 70 & Over

#### **Non-Resident Shooters**

It is your responsibility to see that your state of origin is recorded properly on your entry cards to be eligibile for 2022 out of state awards.

# **Options & Added Money**

#### Nevada Jackpot 50s (Perpetual Purse) Entry \$30.00

The Nevada Jackpot 50s Option will be available in 5 handicap events at the 2022 State Shoot starting Tuesday, 10/19 through the State Handicap Championship on Sunday, 10/24. There are 6 possible combinations to win (1+2, 2+3, 3+4, 1+3, 1+4, 2+4).

Any two 25-straight combination pays 50% of the balance in the appropriate jackpot, not including the current events entries. Ties divide.

Balances will be posted at the Handicap Window before each eligible event.

#### Four Corners Progressive Option Entry \$20.00

Available on Events 3 & 4 and Events 7 & 8.

Winning shooter must break the 1st 25 and 4th 25 in singles; 1st 25 and 4th 25 in handicap. Ties divide.

Option amount will be posted at the Handicap window; 50% to Winner.

# Silver State "Strike it Rich" Drawing Entry \$10.00

Shooters must compete in Friday's Handicap, Event 9. Two shooters will have their names drawn from participants and each will receive a 5 oz. Silver Shotgun Shell.

#### Event 9 - \$1,000 Special Added Money

\$500 split between Junior & Sub-Junior winners. Ties divide. Donated by White Flyer.

\$500 split between Lady I & Lady II winners. Ties divide. Donated by NSTA.

#### Event 10 - \$1,500 Open Added Money

\$300 to each class, AA-A-B-C-D split 50-30-20%. Ties divide.

#### Event 11 - \$1,500 Open Added Money

\$300 to each class, AA-A-B-C-D split 50-30-20%. Ties divide.

#### Event 12 - \$450 Open Added Money

\$150 to each yardage group, (19-21.5) (22-24.5) (25-27) split 60-40%. Ties divide.

#### Event 13 - \$1,800 Open Added Money

\$600 to each yardage group, (19-21.5) (22-24.5) (25-27) split 50-30-20%. Ties divide.

# ALL TIES FOR MONEY WILL DIVIDE UNLESS OTHERWISE STATED

#### Shoot Offs

Ties in Singles and Doubles will carry over to the next like event whenever possible except for Championship Events. Ties in Handicap Events, where there is a yardage change, will carry over, only, with the approval of all participating shooters, otherwise, those events will be shot off each day. SHOOT OFF PARTICIPANTS MUST REPORT TO THE CLASSIFICATION WINDOW WITHIN 10 MINUTES OF THE CALL FOR SHOOT OFFS OR FORFEIT.

# **Nevada State Shoot Events**

# Tuesday, October 19, 2021

10:00 AM - PDT

# EVENT 1

#### Singles Warm Up 100 16-Yard Targets

**\$5.00 of each entry awarded to the winner of each class** (Ties Divide)

#### Class Winners: AA, A, B, C, D

Targets & Trophy Purse	\$38.00
Class Purse	\$20.00
Each class shoots for own money divided 50-30-20%. Ties divide.	
Lewis Class	\$20.00
(4 classes) divided 60% - 40% in each class	

# EVENT 2

## Handicap Warm Up 100 Targets

# **\$5.00 of each entry awarded to the winner of each yardage group** (Ties Divide)

Yardage Group Winners: (19-21.5) (22-24.5) (25-27)

Targets & Trophy Purse	\$38.00
Open Purse	\$30.00
(19-27) divided 40-30-20-10%. Ties divide.	
25s Option (\$5.00 each 25)	\$20.00
Prize money divided 60% - 40%	
50s Option (\$10.00 each 50)	\$30.00
Prize money divided 60% - 40%	
Lewis Class	\$20.00
(4 classes) divided 60% - 40% in each class	

# EVENTS 1 AND 2 ARE NOT INCLUDED IN THE HOA

# Wednesday, October 20, 2021

9:00 AM - PDT

# EVENT 3

#### White Flyer Singles 100 16-Yard Targets

## Trophies (Open):

Class Winners: AA, A, B, C & D

**Category Winners:** Lady I, Lady II, Junior, Sub-Junior, Junior Gold, Sub-Veteran, Veteran and Senior Veteran

Targets & Trophies	\$38.00
Class Purse	\$20.00
Each class shoots for own money divided 50-30-20%. Ties divide.	
Lewis Class	\$20.00
(4 classes) divided 60% - 40% in each class	
Four Corners Progressive (Events 3 & 4)	\$20.00
See page 9 for complete rules	

# EVENT 4

# President's Handicap100 TargetsTrophies (Open):Yardage Group Winners: (19-21.5) (22-24.5) (25-27)Category Winners: Lady I, Lady II, Junior, Sub-Junior, Junior<br/>Gold, Sub-Veteran, Veteran and Senior VeteranTargets & Trophies\$38.00Open Purse\$30.00(19-27) divided 40-30-20-10%. Ties divide.\$30.00Yardage Purse\$30.00Each group shoots for own money divided 50-30-20%\$30.00See page 9 for complete rules\$20.00(4 classes) divided 60% - 40% in each class\$20.00

# EVENT 5

#### Browning Doubles 50-Pair Doubles Targets

## Trophies (Open) :

#### Class Winners: AA, A, B, C & D

# **Category Winners:** Lady I, Lady II, Junior, Sub-Junior, Junior Gold, Sub-Veteran, Veteran and Senior Veteran

Targets & Trophies	\$38.00
Class Purse	\$20.00
Each class shoots for own money divided 50-30-20%. Ties divide.	
Lewis Class	\$20.00

(4 classes) divided 60% - 40% in each class

# Thursday, October 21, 2021

9:00 AM - PDT

# EVENT 6

#### Doubles Class Championship 50-Pair Doubles Targets

#### **Trophies (Open):**

Class Winners: AA, A, B, C & D

**Category Winners:** Lady I, Lady II, Junior, Sub-Junior, Junior Gold, Sub-Veteran, Veteran and Senior Veteran

Targets & Trophies	\$38.00
Class Purse	\$20.00
Each class shoots for own money divided 50-30-20%. Ties divide.	
Lewis Class	\$20.00
(4 classes) divided 60% - 40% in each class	

# EVENT 7

#### Friends of the N.S.T.A. Singles Class Championship

100 Singles Targets

# Trophies (Open):

Class Winners: AA, A, B, C & D

**Category Winners:** Lady I, Lady II, Junior, Sub-Junior, Junior Gold, Sub-Veteran, Veteran and Senior Veteran

Targets & Trophies	\$38.00
Class Purse Each class shoots for own money divided 50-30-20%. Ties divide.	\$20.00
Lewis Class (4 classes) divided 60% - 40% in each class	\$20.00
Hall of Fame Lewis 50% to Hall of Fame, 50% to Winner	. \$20.00
Four Corners Progressive (Events 7 & 8) See page 9 for complete rules	\$20.00

## EVENT 8

#### Road Kill Grill Handicap 100 Singles Targets

## Trophies (Open):

Yardage Group Winners: (19-21.5) (22-24.5) (25-27)

**Category Winners:** Lady I, Lady II, Junior, Sub-Junior, Junior Gold, Sub-Veteran, Veteran and Senior Veteran

Targets & Trophies	\$38.00
Open Purse (19-27) divided 40-30-20-10%. Ties divide.	\$30.00
Yardage Purse Each group shoots for own money divided 50-30-20%	\$30.00
Nevada Jackpot 50s See page 9 for complete rules	\$30.00
Lewis Class (4 classes) divided 60% - 40% in each class	\$20.00

# Friday, October 22, 2021

9:00 AM - PDT

## EVENT 9

#### Champion Awards Handicap 100 Singles Targets

### Added Money - \$1000

\$500 split between Junior & Sub-Junior winners. Ties divide. Donated by White Flyer.

\$500 split between Lady I & Lady II winners. Ties divide. Donated by NSTA.

# Trophies (Open):

Champion & Runner-up

#### Yardage Group Winners: (19-21.5) (22-24.5) (25-27)

**Category Winners:** Lady I, Lady II, Junior, Sub-Junior, Junior Gold, Sub-Veteran, Veteran and Senior Veteran

Targets & Trophies	\$38.00
Open Purse	\$30.00
Yardage Purse	\$30.00
Nevada Jackpot 50s. See page 9 for complete rules	\$30.00
Silver State "Strike it Rich" Drawing	\$10.00

## Silver State "Strike it Rich" Drawing - Entry \$10.00

Shooters must compete in Friday's Handicap, Event 9. Two shooters will have their names drawn from participants and each will receive a 5 oz. Silver Shotgun Shell.

## EVENT 10

#### Nevada State **Doubles Championship** 50-Pair Doubles Targets

The NSTA will provide all resident and non-resident Sub-Juniors and Juniors shooting the event with 4 boxes of shells.

#### Added Money - \$1,500

\$300 to each class 50-30-20% (Ties Divide)

#### **Trophies (Resident & Non-Resident):**

**Champion & Runner-up** 

#### Class Winners: AA, A, B, C & D

Category Winners: Lady I, Lady II, Junior, Sub-Junior, Junior Gold, Sub-Veteran, Veteran and Senior Veteran

Targets & Trophies	\$38.00
Class Purse	\$20.00
Each class shoots for own money divided 50-30-20%. Ties divide.	
Lewis Class	\$20.00
(4 classes) divided 60% - 40% in each class	
50s Option (\$10.00 each 50)	\$20.00
Prize money divided 60% - 40%	



2021 CHAMPION **Nevada State Singles, Doubles, & HAA** Championship

Ken James



2021 CHAMPION **Nevada State HOA Championship** 

Richard Bullard, Jr.

# Saturday, October 23, 2021

9:00 AM - PDT

### EVENT 11

#### Nevada State Singles Championship 200 Singles Targets

The NSTA will provide all resident and non-resident Sub-Juniors and Juniors shooting the event with complimentary Target and Trophies Entry fee.

The Nevada State Hall of Fame will provide all resident Sub-Juniors and Juniors shooting the event with 8 boxes of shells.

#### Added Money - \$1,500

\$300 to each class 50-30-20% (Ties Divide)

#### **Trophies (Resident & Non-Resident):**

Champion & Runner-up Class Winners: AA, A, B, C & D Category Winners: Lady I, Lady II, Junior, Sub-Junior, Junior Gold, Sub-Veteran, Veteran and Senior Veteran

Targets & Trophies	\$76.00
Class Purse on Total 200	\$20.00
Each class shoots for own money divided 50-30-20%. Ties divide.	
100s Option (\$10.00 per 100)	. \$20.00
Hi Gun on each 100, ties divide	
Lewis Class	\$20.00
(A classes) divided 60% 40% in each class	

# Sunday, October 24, 2021

9:00 AM - PDT

#### EVENT 12

#### Delegate's 50 Bird Handicap Warm Up

50 Targets

## Added Money - \$450

\$150 to each yardage group, (19-21.5) (22-24.5) (25-27) split 60-40%. Ties divide.

## Yardage Purse (Open):

\$15 of each entry goes into yardage purse. Each group shoots for own money divided 60-40%. Ties divide.

Targets & Yardage Purse ......\$35.00

# EVENT 13

#### Nevada State Handicap Championship 100 Handicap Targets

The NSTA will provide all resident and non-resident Sub-Juniors and Juniors shooting the event with 4 boxes of shells.

## Added Money - \$1,800

\$600 to each yardage group 50-30-20%. Ties Divide.

#### **Trophies (Resident & Non-Resident):**

Champion, Runner-up, 3<sup>rd</sup>, 4<sup>th</sup>, 5<sup>th</sup> & 6<sup>th</sup>

Yardage Group Winners: (19-21.5) (22-24.5) (25-27)

**Category Winners:** Lady I, Lady II, Junior, Sub-Junior, Junior Gold, Sub-Veteran, Veteran and Senior Veteran

Targets & Trophies	\$38.00
Open Purse	\$30.00
(19-27) divided 40-30-20-10%. Ties divide.	
Yardage Purse	\$30.00
Each group shoots for own money divided 50-30-20%. Ties divide.	
Nevada Jackpot 50s	\$30.00
See page 9 for complete rules	
Lewis Class	\$20.00
(4 classes) divided 60% - 40% in each class	



#### 2021 CHAMPION Nevada State Handicap Championship

James Upton, Jr.

# **Special Trophies**

## Masters 300 - 300 Targets

Events 8, 9, & 13. Nevada residents only.

# High All Around - 400 Targets

Events 10, 11, & 13. Resident and non-resident trophies to the

**Champion & Runner-up** 

Class Winners: AA, A, B, C & D

**Category Winners:** Lady I, Lady II, Junior, Sub-Junior, Junior Gold, Sub-Veteran, Veteran and Senior Veteran

# High Over All - 1,100 Targets

Events 3, 4, 5, 6, 7, 8, 9, 10, 11 & 13. Resident and non-resident trophies to the

**Champion & Runner-up** 

Class Winners: AA, A, B, C & D

**Category Winners:** Lady I, Lady II, Junior, Sub-Junior, Junior Gold, Sub-Veteran, Veteran and Senior Veteran

# **ATA Nevada Past Champions**

Many of the ATA records have been lost or are incomplete for HOA. We would like to recognize all the shooters winning this award. The Nevada State Trapshooting Association would like any information showing HOA Champions so that those individuals can be recognized for their accomplishments.

# **High Over All**

YEAR	NAME	SCORE	YEAR	NAME	SCORE
1964	Bill Everhart	565x600	1999	Steve Carmichael	1077x1100
1965			2000	Sam Pemelton	778x800
1966			2001		
1967	Dan Orlich	757x800	2002		
1968			2003	Sam Curtis	780x800
19			2004	Mike Gallagher	777x800
1976	Paul Syphus	761x800	2005	Eli Walker	869x900
1977	Dick Goodwill	766x800	2006	Steve Carmichael	875x900
1978	Jim Drengson	853x900	2007	Eli Walker	861x900
1979	Duane Scott	845x900	2008	Eli Walker	870x900
1980	Jim Drengson	764x900	2009	Rich Bullard, Jr.	887x900
1981	Jim Heckroth		2010	Jerry Parr	856x900
1982	Bob Thruston	861x900	2011	Eli Walker	872x900
1983			2012	Rich Bullard, Jr.	679x700
1984			2013	Rich Bullard, Jr.	968x1000
1985	Pat Moore		2014	Rich Bullard, Jr.	766x800
1986			2015	Jacob Eval	746x800
1987	Jim Drengson	873x900	2016	Jerry Parr	827x900
1988			2017	Rich Bullard, Jr.	1145x1200
1989	Mike Gallagher	1168x1200	2018	Rich Bullard, Jr.	1141x1200
1990	Bob Clement	865x900	2019	Jacob Eval	1147x1200
1991	Steve Carmichael	875x900	2020	Rich Bullard, Jr.	831x900
1992	Jim Heckroth	875x900	2021	Richard Bullard, Jr.	1128x1200
1993	Jim Heckroth	1080x1100			
1994	Jim Heckroth	1073x1100			
1995	Jim Heckroth	1069x1100			
1996	Jim Heckroth	1059x1100			
1997	Joe Ramos, Jr.	763x800			

1064x1100

1998 Jim Heckroth

# Singles

YEAR	NAME	SCORE	YEAR	NAME	SCORE
1949	Mike Scherupp	193x200	1987	Jack Elkins	200x200
1950	Al Brundidge	194x200	1988	Mike Gallagher	200x200
1951	Mike Scherupp	191x200	1989	Bob Clement	200x200
1952	George Myers	196x200	1990	John Oppio	200x200
1953	Dan Orlich	199x200	1991	Joe Ramos Sr.	200x200
1954	Al Ljutic	199x200	1992	John Oppio	200x200
1955	Dan Orlich	200x200	1993	Jim Heckroth	200x200
1956	Dan Orlich	198x200	1994	Joe Ramos Sr.	200x200
1957	Joe Devers	199x200	1995	Wm. Davenport	200x200
1958	Dan Orlich	200x200	1996	Dan Harms	199x200
1959	Don Ohnstad	198x200	1997	Joe Ramos, Jr	200x200
1960	Joe Devers	199x200	1998	Eli Walker	199x200
1961	Dan Orlich	199x200	1999	Everett Bradley	199x200
1962	Dan Orlich	198x200	2000	Sal Mercadante	198x200
1963	Dan Orlich	199x200	2001	David Bardelli	200x200
1964	Joe Devers	199x200	2002	Eli Walker	200x200
1965	Joe Devers	198x200	2003	Ken Jones	200x200
1966	Dan Orlich	199x200	2004	Mark Dagher	199x200
1967	Dan Orlich	199x200	2005	Beau Nyrehn	199x200
1968	Dan Orlich	199x200	2006	Mike Gallagher	200x200
1969	Joe Devers	200x200	2007	Eli Walker	199x200
1970	Joe Guidici	200x200	2008	Eli Walker	199x200
1971	Dan Orlich	200x200	2009	Evan Fine	200x200
1972	Joe Devers	197x200	2010	Jerry Parr	198x200
1973	Conley Newby	200x200	2011	Lester Beatty	200x200
1974	Joe Devers	197x200	2012	Robert Clement	198x200
1975	James Drengson	199x200	2013	Evan Martin	198x200
1976	Mike Gallagher	199x200	2014	Robert Clement	199x200
1977	Mike Gallagher	200x200	2015	Richard Bullard, Jr.	200x200
1978	Jim Heckroth	200x200	2016	Jacob Eval	200x200
1979	Robert Thruston	199x200	2017	Rich Bullard Jr.	199x200
1980	Frank Kodi	199x200	2018	Eli Walker	200x200
1981	Jim Drengson	200x200	2019	Jacob Eval	199x200
1982	Frank Kodi	198x200	2020	Clayton Phillips	198x200
1983	Frank Kodi	199x200	2021	Ken James	199x200
1984	Bob Kennedy	200x200			
1985	Bob Clement	199x200			
1986	Tom Gallagher	200x200			

# **Women Singles**

YEAR	NAME	SCORE	YEAR	NAME	SCORE
1950	Mrs. Wm. Nitsche	175x200	1990	Louise Siemens	190x200
1951	Marion Wadsworth	139x200	1991	Diane Serna	190x200
1952	Gloria Mapes	183x200	1992	Kathy Miner	190x200
1953	Frances Crumley	180x200	1993	Linda Hand	194x200
1954	Gloria Mapes	183x200	1994	Diane Serna	199x200
1955	Gloria Mapes	191x200	1995	Kathy Miner	195x200
1956	Gloria M. Kraemer	192x200	1996	Kathy Miner	199x200
1957	Lucille Collard	190x200	1997	Linda Hand	197x200
1958	Nan Girox	186x200	1998	Lynn Freeman	192x200
1959	Lucille Collard	190x200	1999	Linda Hand	199x200
1960	Lucille Collard	191x200	2000	Linda Hand	195x200
1961	Gloria M. Kraemer	187x200	2001	Kathy Miner	196x200
1962	M.B. Shipley	178x200	2002	Rhonda Valdon	199x200
1963	Nadine Ljutic	192x200	2003	Linda Hand	196x200
1964	Nadine Ljutic	189x200	2004	Linda Hand	194x200
1965	Nadine Ljutic	185x200	2005	Linda Hand	192x200
1966	Shirley Cushing	175x200	2006	Linda Hand	196x200
1967	Joan Drackert	159x200	2007	Lisa Couch	195x200
1968	Marilyn Landolt	193x200	2008	Linda Hand	190x200
1969	Marilyn Landolt	186x200	2009	Kathy Miner	193x200
1970	Joan Drackert	189x200	2010	Jennifer Martin	189x200
1971	Joan Drackert	186x200	2011	Kathy Miner	192x200
1972	Penney Ohnstadt	179x200	2012	Lynn Martin	189x200
1973	Ann Huber	178x200	2013	Marcia Basso	173x200
1974	Sylvia Campbell	189x200	2014	Tammy Mariluch - 🗆	181x200
1975	Penney Ohnstadt	187x200		Kathy Miner - LII	181x200
1976	Ann Luongo	181x200	2015	Kathy Miner - LII	190x200
1977	Marilyn Landolt	189x200	2016	Jennifer Parr - 🛛	192x200
1978	Linda Lestelle	191x200		Kathy Miner - 💷	192x200
1979	Kerry Williams	189x200	2017	Kathy Miner - 💷	190x200
1980	Kerry Williams	195x200	2018	Donnette Lewis - 🗆	185x200
1981	Janet Moore	193x200		Lynn Martin - 📖	184x200
1982	Michelle Taylor	189x200	2019	Donnette Lewis - 🗆	182x200
1983	Linda L. MacBan	188x200		Estela Vaden - 💷	186x200
1984	Janet Moore	195x200	2020	Tammy Mariluch - 🗆	188x200
1985	Michelle Taylor	193x200		Tina Shigemura - LII	195x200
1986	Janet Moore	195x200	2021	Regina Lamanna - 🗉	143x200
1987	Michelle Taylor	188x200		Tina Shigemura - LII	195x200
1988	Michelle Taylor	193x200			
1989	Kathy Miner	193x200			

# **Junior Singles**

YEAR	NAME	SCORE	YEAR	NAME	SCORE
1950	Chan Griswold	177x200	1986	Sam Pemelton	193x200
1951	Jimmy Shugart	154x200	1987	John Oppio	191x200
1952	Donald Ohnstad, Jr.	153x200	1988	Joe Ramos, Jr.	199x200
1953	Donald Ohnstad, Jr.	186x200	1989	John Oppio	194x200
1954	Don Long	197x200	1990	Joseph Gotschalk	193x200
1955	Jimmy Shugart	183x200	1991	Jacob Haas	195x200
1956	S. Hollingsworth	191x200	1992	Brady Neugebauer	184x200
1957	S. Hollingsworth	191x200	1993	Matt Draft	192x200
1958	James Hunter, Jr.	188x200	1994	Matt Draft	181x200
1959	Jimmy Hunter, Jr.	175x200	1995	Matt Draft	197x200
1960	Jim Bandy, Jr.	189x200	1996	No Entries	-
1961	J. W. Hunter, Jr.	196x200	1997	Sam Jeffrey	174x200
1962	Tom Bielar	192x200	1998	No Entries	-
1963	J. W. Hunter, Jr.	195x200	1999	Bert Ramos	197x200
1964	Gloria Austin	163x200	2000	Unknown	-
1965	Tom Bielar	190x200	2001	Stephanie Williams	192x200
1966	Greg Stodtmeister	182x200	2002	Adam Curtis	200x200
1967	Unknown	-	2003	Adam Curtis	199x200
1968	John Griswold	193x200	2004	Jon Rau	198x200
1969	Unknown	-	2005	Jon Rau	194x200
1970	Steve Griswold	183x200	2006	Evan Fine	197x200
1971	Steve Griswold	179x200	2007	Evan Martin	199x200
1972	Charles Sheehan	189x200	2008	Evan Martin	198x200
1973	James Broaddus	170x200	2009	Evan Martin	198x200
1974	Mark Campbell	171x200	2010	Derek Whitten	194x200
1975	Bruce Dallimore	178x200	2011	Bryce James	197x200
1976	Mark Campbell	179x200	2012	Bryce James	195x200
1977	Scott Reese	195x200	2013	Kyle Hoffmeyer	194x200
1978	Mark Zack	191x200	2014	Jacob Eval	194x200
1979	Joe Hanley	189x200	2015	Kyle Hoffmeyer	199x200
1980	Kelly Keetch	180x200	2016	Justin Jennings	161x200
1981	Aaron Archuleta	175x200	2017	Jack Evans	188x200
1982	Garrett Brown	170x200	2018	Jadin Loy	184x200
1983	Unknown	-	2019	Shane Collins	194x200
1984	Joe Ramos, Jr.	191x200	2020	Seth Hurst	193x200
1985	Craig Outzen	174x200	2021	Tanner Wilkins	186x200

# **Sub-Junior Singles**

YEAR	NAME	SCORE	YEAR	NAME	SCORE
1981	Matt Whalen	122x200	2002	Wade Shoemaker	194x200
1982	Joe Ramos, Jr.	162x200	2003	Cory Schenker	193x200
1983	Joe Ramos, Jr.	180x200	2004	Josh Rau	198x200
1984	Unknown	-	2005	Stef Carmichael	195x200
1985	Unknown	-	2006	Stef Carmichael	199x200
1986	Vance DeMars	174x200	2007	Raleigh Pederson	191x200
1987	John Oppio	191x200	2008	Raleigh Pederson	190x200
1988	Joseph Gottschalk	183x200	2009	Derek Whitten	194x200
1989	Travis Paul	159x200	2010	Raliegh Pederson	197x200
1990	Robert Cooney	185x200	2011	Cameron Kissick	193x200
1991	Bert Ramos	173x200	2012	Kyle Hoffmeyer	191x200
1992	Gary Wilcox	190x200	2013	Davis Onesian	172x200
1993	Bert Ramos	192x200	2014	N/A	-
1994	Bert Ramos	193x200	2015	Bill Burton	170x200
1995	<b>Richard McIntosh</b>	174x200	2016	Bill Burton	172x200
1996	<b>Richard McIntosh</b>	187x200	2017	Jadin Loy	176x200
1997	<b>Richard McIntosh</b>	195x200	2018	Seth Hurst	189x200
1998	<b>Richard McIntosh</b>	192x200	2019	Tanner Wilkin	192x200
1999	Adam Curtis	197x200	2020	Monte Williams	186x200
2000	Adam Curtis	197x200	2021	Austin Santellan	187x200
2001	Wade Shoemaker	192x200			

# **Doubles**

YEAR	NAME	SCORE	YEAR	NAME	SCORE
1949	Mike Scherupp	82x100	1986	Robert Clemente	100x100
1950	George Mosher	90x100	1987	Ed Bernardelli	98x100
1951	J.C. Shugart	81x100	1988	Pat Moore	99x100
1952	Duke Lindeman	96x100	1989	Pat Moore	100x100
1953	Phil Miller	98x100	1990	Kim Atkinson	100x100
1954	Al Ljutic	90x100	1991	John Oppio	99x100
1955	Joe Burgy	95x100	1992	John Dunn	95x100
1956	Dan Orlich	99x100	1993	John Oppio	99x100
1957	Joe Devers	98x100	1994	Mike Gallagher	99x100
1958	Dan Orlich	98x100	1995	Gerald Matys	98x100
1959	Don Ohnstad	95x100	1996	Sam Penelton	98x100
1960	Joe Devers	97x100	1997	Eli Walker	99x100
1961	Dan Orlich	96x100	1998	Steve Carmicheal	99x100
1962	Dan Orlich	95x100	1999	Ron Wilson	100x100
1963	Dan Orlich	97x100	2000	Sam Penelton	99x100
1964	Wyeth Everhart	98x100	2001	Mark Dagher	98x100
1965	Wyeth Everhart	97x100	2002	Tracy Delfante	99x100
1966	Joe Devers	98x100	2003	Gerald Matys	100x100
1967	Unknown	-	2004	Mike Gallagher	99x100
1968	Wyeth Everhart	97x100	2005	Mark Dagher	99x100
1969	Wyeth tEverhart	95x100	2006	Stef Carmichael	99x100
1970	Wyeth Everhart	97x100	2007	Eli Walker	97x100
1971	Wyeth Everhart	91x100	2008	Nick Uhart	99x100
1972	Joe Devers	97x100	2009	Eli Walker	100x100
1973	Ed Bernardelli	96x100	2010	Rich Bullard Jr.	97x100
1974	Joe Devers	97x100	2011	Bryce James	99x100
1975	Wyeth Everhart	95x100	2012	Ron Christensen	99x100
1976	Louis Lemaire	94x100	2013	Evan Martin	98x100
1977	Tom Caron	98x100	2014	Eli Walker	98x100
1978	Terry McCreary	95x100	2015	Evan Martin	97x100
1979	Wyeth Everhart	99x100	2016	Eli Walker	98x100
1980	Dick Goodwill	99x100	2017	Greg Cordes	93x100
1981	Pat Moore	97x100	2018	Jacob Eval	99x100
1982	Joe Devers	97x100	2019	Jacob Eval	96x100
1983	James Heckroth	97x100	2020	Rich Bullard Jr.	87x100
1984	Pat Moore	99x100	2021	Ken James	95x100
1985	Pat Moore	97x100			

# Handicap

YEAR	NAME	SCORE	YEAR	NAME	SCORE
1949	Joe Curry	98x100	1986	James Drengson	98x100
1950	George Mosher	98x100	1987	Thomas Gallagher	98x100
1951	Jim Simpson	92x100	1988	Pat Moore	98x100
1952	Ray A. Smith	96x100	1989	Kim Atkinson	98x100
1953	Dan Orlich	96x100	1990	John Bianchi	98x100
1954	Gloria Mapes	98x100	1991	John Butcher	97x100
1955	Newt Crumley	97x100	1992	Ken Seeber	100x100
1956	Gil Flook	96x100	1993	Bob Clement	98x100
1957	Ted Morrell	93x100	1994	Kevin Roach	99x100
1958	Don Ohnstad	98x100	1995	Steve Carmichael	98x100
1959	James Hunter	84x100	1996	Wayne Thompson	98x100
1960	Mike Scherupp	96x100	1997	Jason Sells	97x100
1961	Les Kofoed	94x100	1998	Steve Carmichael	97x100
1962	Tom Bielar	96x100	1999	Sal Mercandante	97x100
1963	Thomas Bielar	93x100	2000	William Davenport	98x100
1964	Paul Mann	92x100	2001	Eli Walker	96x100
1965	R.M. Dixon	98x100	2002	Greg McMillen	99x100
1966	Larry Smith	97x100	2003	Carter Miner	99x100
1967	Paul Syphus	91x100	2004	S. Hornbarger	97x100
1968	Dan Orlich	94x100	2005	Robert McDonald	97x100
1969	Marcia Schwartz	96x100	2006	Richard Acheson	97x100
1970	Dan Orlich	97x100	2007	Richard Kissick	96x100
1971	Herb Dobberstein	95x100	2008	Douglas Dack	97x100
1972	Joe Devers	96x100	2009	Kyle Hoffmeyer	100x100
1973	C.W. Sturgis	92x100	2010	Gregory Ballard	99x100
1974	Allen Kelly	97x100	2011	Howard Hughes	96x100
1975	Penny Ohnstad	93x100	2012	Eli Walker	96x100
1976	Dennis Fusaro	97x100	2013	Rich Bullard, Jr.	98x100
1977	Duane Scott	98x100	2014	Howard Hughes	92x100
1978	Linda Lestell	96x100	2015	Mike Gregersen	96x100
1979	M. Dominguez	97x100	2016	Stan Gorsh	95x100
1980	Phil Nelson	98x100	2017	Sam Ford	96x100
1981	James Heckroth	98x100	2018	Weston Ross	97x100
1982	Ron Tseu	98x100	2019	Estela Vaden	99x100
1983	Tex Martin	95x100	2020	Rich Bullard Jr.	83x100
1984	Pat Moore	100×100	2021	James Upton, Jr.	86x100
1985	Jim Johnson	98x100			

# **High All Around**

YEAR	NAME	SCORE	YEAR	NAME	SCORE
1949	Mike Scherupp	371x400	1986	James Drengson	395x400
1950	George Mosher	x400	1987	Ed Bernardelli	394x400
1951	Jim Simpson	344x400	1988	Pat Moore	395x400
1952	George Myers	374x400	1989	Mike Gallagher	392x400
1953	Phil Miller	391x400	1990	Kim Atkinson	391x400
1954	Al Ljutic	384x400	1991	Steve Carmichael	389x400
1955	Dan Orlich	386x400	1992	Jim Heckroth	391x400
1956	Dan Orlich	392x400	1993	Jim Heckroth	394x400
1957	Joe Devers	383x400	1994	Jim Heckroth	395x400
1958	Dan Orlich	389x400	1995	Sam Penelton	389x400
1959	Dan Orlich	374x400	1996	Vince Bianco	388x400
1960	Joe Devers	389x400	1997	Joe Ramos, Jr.	392x400
1961	Dan Orlich	376x400	1998	Steve Carmichael	391x400
1962	Joe Devers	386x400	1999	Gerald Matys	391x400
1963	Dan Orlich	376x400	2000	Sam Penelton	390x400
1964	Wyeth Everhart	387x400	2001	Sal Mercadante	388x400
1965	Joe Devers	385x400	2002	Eli Walker	393x400
1966	Joe Devers	385x400	2003	Adam Curtis	394x400
1967	Dan Orlich	380x400	2004	Sal Mercadante	383x400
1968	Dan Orlich	387x400	2005	Eli Walker	389x400
1969	Joe Devers	385x400	2006	Sal Mercadante	393x400
1970	Dan Orlich	386x400	2007	<b>Richard Kissick</b>	387x400
1971	Paul Syphus	377x400	2008	Rich Bullard Jr.	388x400
1972	Joe Devers	386x400	2009	Rich Bullard Jr.	398x400
1973	Ed Bernardelli	382x400	2010	Jerry Parr	388x400
1974	Ed Bernardelli	385x400	2011	Eli Walker	394x400
1975	Dick Goodwill	383x400	2012	Eli Walker	390x400
1976	James Drengson	383x400	2013	Rich Bullard, Jr.	391x400
1977	Terry McCreary	393x400	2014	Rich Bullard, Jr.	382x400
1978	Jim Drengson	387x400	2015	Evan Martin	388x400
1979	<b>Robert Thruston</b>	387x400	2016	Eli Walker	390x400
1980	Dick Goodwill	389x400	2017	Rich Bullard Jr.	383x400
1981	James Heckroth	389x400	2018	Eli Walker	388x400
1982	Joe Devers	390x400	2019	Jacob Eval	382x400
1983	James Heckroth	380x400	2020	Rich Bullard Jr.	325x400
1984	Pat Moore	397x400	2021	Ken James	380x400
1985	Terry McCreary	393x400			

# Women All Around

YEAR	NAME	SCORE	YEAR	NAME	SCORE
1963	Nadine Ljutic	352x400	2004	Linda Hand	374x400
1968	Marilyn Landolt	357x400	2005	Linda Hand	378x400
1969	Marilyn Landolt	341x400	2006	Linda Hand	379x400
1970	Penny Ohnstad	349x400	2007	Linda Hand	375x400
1972	Penny Ohnstad	334x400	2008	Linda Hand	377x400
1973	Ann Huber	327x400	2009	Kathy Miner	364x400
1978	Linda Lestell	371x400	2010	Jennifer Martin	366x400
1979	Kerry Williams	364x400	2011	Kathy Miner	362x400
1985	Bobbie Jo Woolley	376x400	2012	Lynn Martin	367x400
1987	Michelle Taylor	369x400	2013	Lynn Martin	355x400
1988	Michelle Taylor		2014	Jennifer Parr	349x400
1989	Kathy Miner	345x400	2015	Lynn Martin	356x400
1990	Kathy Miner	372x400	2016	Jennifer Parr	377x400
1991	Kathy Miner	373x400	2017	Lynn Martin	342x400
1992	Diana Serna	345x400	2018	Jennifer Parr - 🛛	352x400
1993	Linda Lestell	369x400		Lynn Martin - 💷	360x400
1994	Kathy Miner	378x400	2019	Donnette Lewis - 🗆	288x400
1995	Kathy Miner	357x400		Estela Vaden - 📖	364x400
1996	Linda Hand	375x400	2020	Tammy Mariluch - 🗆	303x400
1997	Linda Hand	370x400		Tina Shegamura - 💷	325x400
1998	Linda Hand	371x400	2021	Regina Lamanna - 🛛	267x400
1999	Linda Hand	381x400		Tina Shigemura - 💷	351x400
2000	Linda Hand	379x400			
2001	Linda Hand	370x400			
2002	Rhonda Valdon	378x400			
2003	Linda Hand	381x400			

# **Senior Veteran All Around**

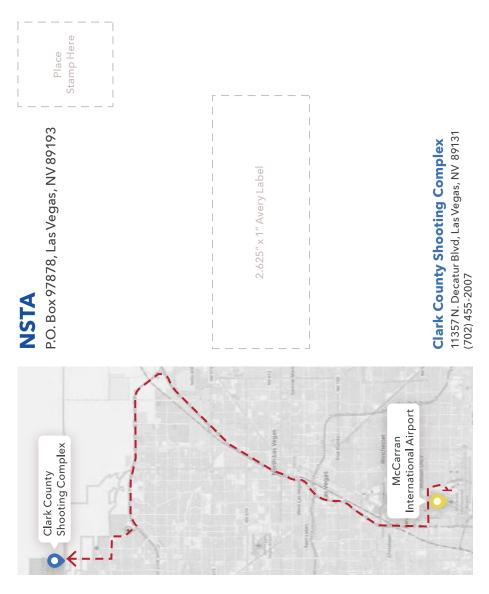
YEAR	NAME	SCORE	YEAR	NAME	SCORE
1986	Glenn Walters	389x400	2004	Ken Jones	368x400
1987	Unknown	-	2005	John Jones	381x400
1988	Unknown	-	2006	Micky Reed	383x400
1989	Unknown	-	2007	Sam Johnson	361x400
1990	Unknown	-	2008	Jalal Abtahi	383x400
1991	Fred Smith	369x400	2009	Sam Johnson	375x400
1992	Fred Smith	352x400	2010	Jalal Abtahi	362x400
1993	Fred Smith	366x400	2011	Jalal Abtahi	381x400
1994	Dale Cottrell	236x400	2012	Jalal Abtahi	381x400
1995	Dan Orlich	351x400	2013	Robert Clement	390x400
1996	Dan Orlich	373x400	2014	Robert Clement	373x400
1997	Fred Smith	374x400	2015	Robert Clement	380x400
1998	Fred Smith	369x400	2016	Sam Johnson	366x400
1999	George Neary	363x400	2017	Bob McDonald	368x400
2000	Ken Jones	374x400	2018	Sam Johnson	371x400
2001	Ken Jones	382x400	2019	Kenneth Amari	367x400
2002	Ken Jones	391x400	2020	Delton Swain	334x400
2003	Ken Jones	383x400	2021	Jerry Harms	353x400

# **Veteran All Around**

YEAR	NAME	SCORE	YEAR	NAME	SCORE
1976	Rudy Wilson	389x400	1999	Ken Jones	387x400
1977	G.C. (Buck) Blaine	x400	2000	Sam Johnson	380x400
1978	G.C. (Buck) Blaine	x400	2001	Carter Miner	379x400
1979	G.C. (Buck) Blaine	x400	2002	Carter Miner	390x400
1980	G.C. (Buck) Blaine	x400	2003	Carter Miner	391x400
1981	Ted Schmitz	x400	2004	Jim Dregnson	373x400
1982	G.C. (Buck) Blaine	389x400	2005	Carter Miner	372x400
1983	G.C. (Buck) Blaine	390x400	2006	Raleigh Atkinson	377x400
1984	Joe Giudici	393x400	2007	Bob Clement	383x400
1985	Joe Giudici	389x400	2008	Dan Prockish	372x400
1986	Joe Giudici	395x400	2009	Tony Del Fante	365x400
1987	Don Robertson	393x400	2010	Daryl Landwehr	368x400
1988	Fred Smith	x400	2011	Bob McDonald	387x400
1989	Fred Smith	371x400	2012	Bob Clement	384x400
1990	Fred Smith	376x400	2013	Mike Freeman	380x400
1991	Jim Krogh	377x400	2014	Ray Gillespie	369x400
1992	Dan Orlich	380x400	2015	Dean Shepardson	355x400
1993	Jim Krogh	371x400	2016	Ron Christensen	363x400
1994	Dan Orlich	382x400	2017	Ron Christensen	368x400
1995	Ken Jones	377x400	2018	Dean Shepardson	373x400
1996	Ken Jones	380x400	2019	Ron Christensen	377x400
1997	Ken Jones	379x400	2020	Dean Shepardson	348x400
1998	Ken Jones	375x400	2021	James Tadlock	260x400

# Sub Veteran All Around

YEAR	NAME	SCORE
2019	Phillip Clayton	381x400
2020	Phillip Clayton	341x400
2021	Howard Hughes	351x400



# **New Added Money Lewis Options**

\$500 NSTA added money Lewis encompassing all Events on Thursday; E6, E7 & E8. 3 Classes, 60/40% per class, ties divide.

\$1000 NSTA added money Lewis encompassing all Championship Events, E10, E11 & E13. 5 Classes, 60/40% per class, ties divide.

**Special Event Saturday night after Nevada 200 Singles Championship - Hosted Reception** SEE DETAILS AT NVTRAP.COM/2022/SPECIAL-EVENTS